




Table of Contents

	2
Laminate Trimmers	3
Routers	4
Router Accessories	7
Random Orbit Sanders	9
1/4 Sheet Sanders	9
Right Angle Random Orbit Sanders	10
Polishers / Belt Sanders	11 12
Specialty SandersStationary & Vacuum_	——12 13
Dovetail & Joinery	13 14
Dovetali & Joilet y	1
CONSTRUCTION CORDLESS	16
12V Max [†] Tools_	18
18V Drill / Drivers	21
18V Impact Drivers	21
18V Combo Kits	22
18V Bare Tools	25
Batteries & Chargers	28
CONSTRUCTION CORDED	29
Oscillating Multi-Tool_	30
Circular Saws	30
	31
Reciprocating Saws	
Jig Saw	32
Jig Saw Drills / Hammerdrills	32 32
Jig Saw	32 32 32
Jig Saw	32 32 32 32 33
Jig Saw	32 32 32 33 33
Jig Saw	32 32 32 32 33
Jig Saw	32 32 32 33 33
Jig Saw Drills / Hammerdrills Planer Heat Gun Grinders Chop Saw FASTENING	32 32 32 33 33 33 33
Jig Saw	32 32 32 33 33 33 34
Jig Saw Drills / Hammerdrills Planer Heat Gun Grinders Chop Saw FASTENING Compressors	32 32 32 33 33 33 34 35



LAMINATE TRIMMERS

7310 7312 7319 Laminate Trimmer
Offset Laminate Trimmer
Tilt-Base Laminate Trimmer

SHARED FEATURES

- Durable 5.6 Amp, 30,000 RPM Motor
- Perfect for Most Trimming, Small Edge Forming & Hinge Routing Applications
- Ergonomics Allow for Comfortable, Single Handed Control
- Precision Cast Aluminum Base Provides Long Term Durability
- Sealed Ball Bearing Construction Enhances Tool Durability
- 1/4" Collet

MODEL #	UNIQUE TOOL FEATURES
7310	 Includes Standard Fixed Base; MICRO-SET™ Adjustment Knob Enables Quick & Accurate Bit-Depth Setting Spindle Lock Feature Allows for Single Wrench Bit Changes Base Design Allows for Excellent Bit Visibility
7312	Includes Offset Base; Offset Base Enables Backsplash Trimming, Scribing to Wall & Trimming of 90 Degree Corners
7319	Includes Tilt Base; Adjusts Backwards 30 Degrees & Forward 45 Degrees for Angled Cuts



97310

97311

Laminate Trimmer Kit Deluxe Laminate Trimmer Kit

SHARED FEATURES

- Durable 5.6 Amp, 30,000 RPM Motor
- Ergonomics Allow for Comfortable & Assured, Single Handed Control
- MICRO-SET™ Adjustment Knob Enables Quick & Accurate Bit Depth Setting
- Spindle Lock Feature Allows for Single Wrench Bit Changes
- Precision Cast Aluminum Base & Sealed Ball Bearing Construction for Durability
- 1/4" Collet
- Includes: Trimmer Motor #7301, Standard Trimmer Base, Offset Trimmer Base, Tilt Trimmer Base, Solid Carbide Bit, Edge Guide, Wrenches, Carrying Case with Additional Space for Bit Storage

MODEL # 97311 UNIQUE TOOL FEATURES

Includes Underscribe Attachment for Joining Laminate

ACCESSORIES



7301 Replacement Motor; 5.6 amps 30,000 RPM



7309 Standard Base for 7310 Laminate Trimmer



7311 Offset Base for 7310 Laminate Trimmer or 7312 Replacement



97310

7318 Tilt Base for 7310 Laminate Trimmer or 7319 Replacement Base

97311

COMPACT ROUTERS

450 1-1/4 HP Max Torque Compact Router

450PK

1-1/4 HP Max Torque Compact Router Combo Kit

SHARED FEATURES

- Ergonomically Designed to Allow for Comfortable & Assured, Single Handed Control
- Durable 1-1/4 Hp Motor Delivers the Power to Meet the Toughest Applications
- Soft-Starting Motor Features Full-Time Electronic Feedback That Maintains Motor Speed Through the Cut
- Adjustment Ring Enables Controlled Bit Depth Changes to within 1/64"
- Depth Ring & Clamping Mechanism Combine to Ensure Motor Remains Locked in Position
- Large, Low-Pressure Spindle Lock Button Allows for Comfortable, Single Wrench Bit Changes
- Aluminum Motor Housing & Base Construction Provides Long Term Durability
- Large 4" Diameter Sub-Base Accepts Universal Template Guides
- Extended 8-Slot 1/4" Collet Maximizes Surface Contact with Router Bit Shank for a Tighter Grip

MODEL# 450PK

UNIQUE TOOL FEATURES

• Fixed & Plunge Base Combo Kit; Large Plunge Base Platform Provides Added Stability for Heavier Applications & Sub-Base Accepts Universal



9690LR 1-3/4 HP* Router Kit

FEATURES

- 11 Amp Motor Producing 1-3/4 Peak Hp
- 27,500 RPM Single Speed Motor
- Cam Lock Lever Enables Simple Coarse Height Adjustments & Motor Release
- Micrometer Depth Adjustor Accurate to 1/128"
- Dust-Sealed Switch & Sealed Ball Bearing Construction Enhance Tool Durability
- Auto-Release Collet System Allows for Easy Bit Removal After use
- Collets Included to Accept 1/4" & 1/2" Shank Bits
- Under Table Stop Prevents Motor from Inadvertently Rotating Out of Base
- Overmolded Grips for Greater Comfort in Extended use



690LR

690LRVS 1-3/4 HP* Variable-Speed Router with Soft Start

1-3/4 HP* Router

SHARED FEATURES

- 11 Amp Motor Producing 1-3/4 Peak Hp
- Cam Lock Lever Enables Simple Coarse Height Adjustments & Motor Release
- Micrometer Depth Adjustor Accurate to 1/128"
- Dust-Sealed Switch & Sealed Ball Bearing Construction Enhance Tool Durability
- Precision Machined Aluminum Motor Housing & Base
- Auto-Release Collet System Enables Simple Bit Removal
- Collets Included to Accept 1/4" & 1/2" Shank Bits
- Under the Table Stop Prevents Motor from Inadvertently Rotating Out of Base
- Overmolded Rubber Handles Provide a Comfortable & Secure Grip
- Includes: Router Motor, Fixed Base, 1/4" & 1/2" Collets, Collet Wrenches

MODEL#	UNIQUE TOOL FEATURES
690LRVS	Soft Starting Motor With Variable- Speed from 10,000-27,500 RPM
690LR	• 27,500 RPM Single Speed Motor

^{*}Maximum Motor HP

ACCESSORIES



Model 1001 Standard Fixed Base





Model 6911 D-handle base



Model 6931 Plunge base for 690 series routers



Model 6902 1-3/4 HP (Maximum Motor HP) single speed replacement motor for 690 series routers



Model 6902VS 1-3/4 HP (Maximum Motor HP) variable speed replacement motor for 690 series routers



ROUTERS

1-3/4 HP* D-Handle Router

FEATURES

- 11 Amp, 27,500 RPM Motor Producing 1-3/4 Peak Hp
- D-Handle Allows for both Single Hand Gripping & Enhanced Router Control When Used in Conjunction with Standard Knob
- D-Handle Incorporates Trigger Switch with 'Lock-on' Feature
- Precision Machined Aluminum Motor Housing & Base
- Dust-Sealed Switch & Sealed Ball Bearing Construction Enhance Tool Durability
- Auto-Release Collet System Enables Simple Bit Removal
- Collets Included to Accept 1/4" & 1/2" Shank Bits
- Recommended for use with the 4200 Series Dovetail Jigs & OMNIJIG® Joinery System
- Includes: Router Motor, Fixed Base, 1/4" & 1/2" Collets, Collet Wrenches



693LRPK

1-3/4 HP* Variable-Speed Multi-Base Router Kit 1-3/4 HP* Multi-Base Router Kit

SHARED FEATURES

- 11 Amp Motor Producing 1-3/4 Peak Hp
- Cam Lock Lever Enables Simple Coarse Height Adjustments & Motor Release (Fixed Base)
- Micrometer Depth Adjustor Accurate to 1/128"
- Motor Transitions Quickly & Easily Between Fixed & Plunge Base
- 6-Position Adjustable Turret Allows for Stepped Plunge Cuts
- Precision Machined Aluminum Motor Housing & Base
- Dust-Sealed Switch & Sealed Ball Bearing Construction Enhance Tool Durability
- Auto-Release Collet System Enables Simple Bit Removal
- Collets Included to Accept 1/4" & 1/2" Shank Bits
- Under Table Stop Prevents Motor from Inadvertently Rotating Out of Base

MODEL #	UNIQUE TOOL FEATURES
694VK	Soft Starting Motor With Variable-Speed From 10,000-27,500 RPM
693LRPK	• 27,500 RPM Single Speed Motor





892

2-1/4 HP* GRIPVAC™ Router Kit 2-1/4 HP* Fixed Base Router Kit

SHARED FEATURES

- Soft-Starting, 12 Amp Motor Features Full-Time Electronic Feedback That Maintains Motor Speed Through the Toughest Applications
- Variable-Speed Control Feature (10,000-23,000 RPM) Enables Bit Speed to be Optimized for Changing Applications
- Release the Motor, Adjust Bit Height, & Clamp the Motor from Above the Router Table with 3/16" Hex Socket (Sold Separately) or Model # 75301 Kit (Sold Separately)
- Overmolded Rubber Handles Provide a Comfortable & Secure Grip
- Durable Latch Lever Enables Quick & Simple Coarse Depth Adjustments & Motor Release for Transition Between Bases
- Rack & Pinion Adjustment Provides Fine Depth Settings to 1/128"
- Collets Included to Accept 1/4" & 1/2" Shank Bits
- Motor Transitions Quickly Between Fixed Base (Included), Plunge Base (8931), & Traditional Spiral Down Bases (690-Series Routers)

MODEL#	UNIQUE TOOL FEATURES
891	 GRIPVAC™ Handle Provides Enhanced Router Control Integrated Dust Collection for Efficient Chip Removal Improved Bit Visibility



892

ACCESSORIES



8911 GripVac™ Handle Attachment Adjuster



75301 Height



8931 Plunge Base for 890 Series Routers



42186 Black. Phenolic Base

*Maximum Motor HP

2-1/4 HP* Multi-Base Router Kit

2-1/4 HP* Multi-Base Router Kit with GRIPVAC™ Attachment

895PK

2-1/4 HP* Multi-Base Router Kit with Router Table Height Adjuster

SHARED FEATURES

- Soft-Starting, 12 Amp Motor Featuring Full-Time Electronic Feedback That Maintains Motor Speed Through the Toughest Applications
- Variable-Speed Control Feature (10,000-23,000 RPM) Enables Bit Speed to be Optimized for Changing Applications
- Motor Transitions Quickly Between Fixed Base (Included), Plunge Base (Included), & Traditional Spiral Down Bases (690 Series)
- Overmolded Rubber Handles Provide a Comfortable & Secure Grip
- Plunge Base Offers Through-the-Column Dust Collection for Efficient Dust Removal & Improved Bit & Cut-Line Visibility
- Dual-Position Switch Allows User to Cut Power While Maintaining Control of the Router
- Rack & Pinion Adjustment Provides Fine Depth Settings to 1/128" (Fixed Base Only)
- 6-Position Adjustable Turret Enables Stepped or Repeated Plunge Cuts
- Clear LEXAN® Sub-Base Provides Improved Durability & Bit Visibility
- Flat Side on Plunge Base Allows User to Work in Tighter Spaces & Provides a Straight Reference Point
- Collets Included to Accept 1/4" & 1/2" Shank Bits

MODEL#	UNIQUE TOOL FEATURES
893PK	Includes Standard Fixed Base & Plunge Base
894PK	 Includes GRIPVAC™ Handle With Fixed Base; GRIPVAC™ Handle Allows for Both Single Hand Gripping & Enhanced Router Control When Used in Conjunction With Standard Knob GRIPVAC™ Handle Includes Integrated Dust Collection
895PK	Includes Router Table Height Adjuster







7519

3-1/4 HP* Five Speed Router 3-1/4 HP* Single Speed Router

SHARED FEATURES

- 15 Amp Motor Provides the Power & Durability Necessary for the Toughest Applications
- Auto-Release Collet System Allows for Easy Bit Removal
- Precision Machined Aluminum Motor Housing & Base
- Sealed Ball Bearing Construction Enhances Tool Durability
- Base Includes Large Integrated Cast Handles for Enhanced Stability & Durability

MODEL#	UNIQUE TOOL FEATURES
7518	Versatile, Electronic Five-Speed Soft Starting Motor with 10,000, 13,000,16,000,19,000 & 21,000 RPM Settings Accommodates Various Router Bit Cutting Diameters & Applications
7519	• 21,000 RPM Single Speed Motor



ACCESSORIES



75182 3-1/4 HP (Maximum 75361 Fixed Base Motor HP) Five Speed Replacement Motor for Router Model 7518



Replacement for Router Models 7518 and 7519

ROUTERS, TRIMMERS & ACCESSORIES



3-1/4 HP* Five Speed Plunge Router 3-1/4 HP* Single Speed Plunge Router

SHARED FEATURES

- 15 Amp Motor Provides the Power & Durability Necessary for the Toughest Applications
- Auto-Release Collet System Enables Simple Bit Removal
- Depth Rod & 6 Position Adjustable Turret Enables Stepped or Repeated Plunge Cuts
- 3" Plunge Range
- Precision Machined Aluminum Motor Housing & Base
- Handle Incorporates Trigger Switch with Lock-on Feature
- Large Handles Enhance User Control

MODEL#	UNIQUE TOOL FEATURES
7538	Single Speed 21,000 RPM Soft Starting Motor
7539	Versatile, Electronic Five-Speed Motor With 10,000, 13,000, 16,000, 19,000 & 21,000 RPM Settings Accommodates Various Router Bit Cutting Diameters & Applications





ACCESSORIES



75182 3-1/4 HP (Maximum Motor HP) Five Speed Replacement Motor for Router Model 7518



75361 Fixed Base Replacement for Router Models 7518 and 7519

ROUTER ACCESSORIES

59370

Door Hinge Template

FEATURES

- Used to Rout both Door & Door Frame Hinges for a Complete Door Hanging Solution
- Accommodates Doors of Various Thickness 1-3/8", 1-3/4", 2", 2-1/4", 2-1/2"
- Accommodates 8 Hinge Sizes from 2-1/2" to 6" Inclusive, in 1/2" Increments
- Quick-Adjust Ratcheting Router Bit Guides Accommodate 1/4", 5/8" Radius & Square Cornered Hinges (42234 Corner Chisel Sold Separately)
- Extended Template Platform for Improved Router Stability
- Double-Headed Nails Ensure Easy Removal from Door & Frame
- Positive Placement Lock-in Pins Enable Quick & Secure Placement of the Template to the Door & Jamb
- Standard Equipment: Door Hinge Template, (2) Ratcheting Router Bit Guides, (4) Positive Placement Lock-in Pins with 2 Spares, (2) Double-Headed Nails, High-Speed Steel Bearing Guided Bit, Instruction Manual, & Quick-Reference Instruction Card
- Net Weight: 0.52 lbs



59375

Strike & Latch Template

- Accommodates Doors of Various Thickness 1-3/8", 1-3/4", 2", 2-1/4", 2-1/2"
- Double Window Design with Adjustable Width Inserts Accommodates 1" & 1-1/8" Latch Plate Widths & Alternate Strike Plate Designs
- Accommodates both 2-1/4" & 2-3/4" Strike Plate Sizes
- Template Center Marks Enable Quick & Simple Alignment
- Extended Template Platform for Improved Router Stability
- Double-Headed Nails Ensure Easy Removal from Door & Frame
- Positive Placement Lock-in Pins Enable Quick & Secure Placement of the Template to the Door & Frame
- Standard Equipment: Strike & Latch Template with 3 Insert Pieces, (4) Positive Placement Lock-in Pins with 2 Spares, (2) Double-Headed Nails, High-Speed Steel Bearing Guided Bit, Instruction Manual, & Quick-Reference Guide Card
- Net Weight: 0.52 lbs




ROUTER ACCESSORIES CONT.

59381

Hinge Butt Template Kit

FEATURES

- Provides the Capacity to Hang both 3 & 4 Hinge Doors
- 3 Hinge Template Set up Enables the Routing of Hinges for Doors & Frames Between 6' & 7' in Height
- 4 Hinge Template Set up Enables the Routing of Hinges on Doors & Frames Between 7' & 8' in Height
- Accommodates Hinge Sizes from 3" to 6" in 1/2" Increments
- Accommodates Door Thicknesses of 1-3/8", 1-3/4", 2", 2-1/4" & 2-1/2"
- End Gages Enable the Simple Setting of the Distance from Template to Top & Bottom of Door
- Corner Chisel Accommodates Square Hinge Corners
- Carbide Tipped Router Bit & Template Guide Included for 1/4" Radius Hinges
- 5/8" & 5/16" Radius Hinge Corners Can be Accommodated with the use of Bits & Template Guides (Sold Separately)
- All Metal Construction Provides Long Term Durability
- Standard Equipment: 4 Metal Hinge Templates, (3) Short Rails, (2) Long Rails, Carbide Tipped Router Bit, Template Guide, Locknut, Corner Chisel, (2) Pairs of End Gages, (8) Small Thumb Screws, (6) Large Thumb Screws, Hex Key, Operating Manual with Instructions, & Carrying Case
- Net Weight: 15.0 lbs



511

Cylindrical Lock Boring Jig

FEATURES

- Quick, Easy Way to Install Cylindrical Door Locks
- Jig Locates Quickly for Either 2-3/8" or 2-3/4" Backsets
- All Holes Drilled in a Single Set-up
- Adjustable for Door Thicknesses Between 1-5/16" & 2-1/8"
- Includes Strike Locator for Accurate Placement of Jamb Mortise
- Instruction Sheet Included on Kitbox Lid for Easy Reference
- Lock Boring Jig, 1" Boring Bit, 2-1/8" Boring Bit, Full-up Strike Mortiser, Latch Mortiser, Maximum Security Mortiser, Striker Locator, Quick-Change Drill Adapter, & Storage Case



513

Heavy-Duty Lock Mortiser

FEATURES

- 11 Amp, 27,500 RPM Motor Producing 1-3/4 Peak Hp
- Quickly & Accurately Cuts Mortises for Box Locks
- Particularly Useful in Entry Door Lock Installations
- Cuts Mortises up to 7" Long, 1-1/4" Wide & 4-3/4" Deep
- Simple to Set-up & Locate to Door
- Automatically Centers Cutter on Door Edge
- Adjustable Height Rod Allows for Repetitive Mortise Cuts
- Durable Steel & Alloy Construction
- Mortising Machine with 1-3/4 Peak Hp Motor, Height Rod Assembly (4 Rods, 1 Stop, & 1 Nut), Wrench, 3/4" Bit, 1" Bit, Allen Wrench, & Operating Manual



517

Heavy-Duty Lock Mortiser Template

- Used to Quickly Rout Lock Faces on Door After the Mortise for the Box Lock Itself has Been Completed
- Self-Centers & Self-Bevels Automatically
- Recommended for use in Conjunction with 513 Heavy-Duty Lock Mortiser
- 1-1/2" X 8-1/2" Mortising Capacity
- Solid & Durable Steel Construction





ROUTER ACCESSORIES & SANDERS

RANDOM ORBIT SANDERS

382

5" Random Orbit Sander

FEATURES

- Provides Maximum Sanding Speed for Smooth Finishes
- Controlled Finishing System Maintains Controllable Pad Speed & Minimizes Gouging During Start up
- Dual-Plane Counter-Balanced Fan Reduces User Fatigue
- . Dust-Sealed Switch Protects Against Dust Ingestion for Longer Switch Life
- Sealed 100% Ball-Bearing Construction
- Accepts 5", 8-Hole Hook & Loop Paper



390	5" Low Profile Random Orbit Sander with Hook & Loop Pad
390K	5" Low Profile Random Orbit Sander Kit with Hook & Loop Pad
392	5" Low Profile Random Orbit Sander Kit, PSA Pad
394	5" Low Profile Random Orbit Sander with Dust Collection, PSA Pad

SHARED FEATURES

- 3.5 Amp EnduraTech Motor for Increased Performance & Durability
- Electronic Load Control for 42% Faster Material Removal
- EnduraTech Motor Technology has 71% Fewer Wear Components for 5-10 Times Longer Motor Life
- Electronic Motor Brake Reduces Spin-Down Time by 73% for Increased Productivity
- Mechanical Pad Brake Reduces Free-Spin to Virtually Eliminate Gouging
- Low Profile Design Reduces Sander Height by 31% for Better Control & Finish
- Variable-Speed Dial, 7,500 12,000 OPM, Optimizes Removal Rate on a Variety of Materials
- Optimized Ergonomics with Rubber Grip for Comfort & Control
- Integral Dust Port Accepts 1" & 1-1/2" Vacuum Hoses for Optimal Dust Collection
- 3/32" Orbit Diameter

MODEL#	UNIQUE TOOL FEATURES
390K	Includes Kit Box
394	Dust Collection



1/4 SHEET SANDERS

330

SPEED-BLOC® 1/4 Sheet Finishing Sander

- Comfortable, Easy-Grip Outer Housing for Hours of use without Fatigue
- Solid Metal Frame for Precision Seating & Alignment of Bearings, Motor, & Fan, Providing for Maximum Trouble-Free Tool Life
- Rubber Posts Isolate Your Hand from Vibration While Enabling Full Sanding Action & Efficiency on the Work
- 100% Ball Bearings
- 14,000 OPM Pad Speed with 5/64" Orbit
- Accepts Pre-Cut Adhesive or Self Cut Standard Paper with Metal Stamp
- Standard Equipment: Sander, Abrasive Sheet, Clamp Tool #846372, & Operating Manual



1/4 SHEET SANDERS CONT.

380

1/4 Sheet Orbital Finish Sander

FEATURES

- 2 Amp Motor Moves at 13,500 OPM, Providing a Superior Finish
- Dual Plane, Counter-Balanced Low-Vibration Design Reduces User Fatigue
- Dust-Sealed Switch Protects Against Dust Ingestion for Longer Switch Life
- Sealed 100% Ball-Bearing Construction



RIGHT ANGLE RANDOM ORBIT SANDERS

7345

5" Variable-Speed Random Orbit Sander

7346

6" Variable-Speed Random Orbit Sander

7346SP

6" Variable-Speed Random Orbit Sander with Polishing Pad

7345

SHARED FEATURES

- 4.5 Amp, AC Only
- Electronic Variable-Speed Dial 2,500-6,800 OPM
- Random Orbit, Swirl-Free Sanding/Polishing Action
- Accepts 5/16 24 Spindle Thread Accessories
- Features Two-Position (Left or Right) Removable Side Handle for Greater Comfort & Control
- Compact Lightweight Design 5.5 lbs
- 100% Ball & Roller Bearing Construction

MODEL#	UNIQUE TOOL FEATURES
7346	Includes 6" Proprietary Counter Balance for Use With 6" Sanding/Polishing Pad
7345	Includes 5" Proprietary Counter Balance for Use With 5" Sanding/Polishing Pad
7346SP	Includes 6" Proprietary Counter Balance for Use With Sanding/Polishing Pad











SANDERS & POLISHERS

RIGHT ANGLE RANDOM ORBIT POLISHER

7424XP

6" Variable-Speed Random-Orbit Polisher

FEATURES

- 3.7 Amps, AC Only
- Electronic Variable-Speed 2,500-6,000 OPM
- Random, Swirl-Free Polishing Action
- Spiral/Bevel Gears
- 100% Ball Bearings
- Standard Equipment: Polisher, Polishing Pad #54745, Wrench #48779, & Side Handle



BELT SANDERS

352VS

3" x 21" Variable-Speed Sander

FEATURES

- 8 Amp Motor, AC Only
- Variable-Speed Dial 850-1,300 SFPM
- Belt & Gear Drive for Professional Durability
- Designed for Flush Sanding up to Vertical Surfaces
- Dust Bag Swivels 360 Degrees
- Fingertip Belt-Tracking Knob



360	3" x 24" Sander
360VS	3" x 24" Variable-Speed Sander
362	4" x 24" Sander
362V	\mathbf{I} \mathbf{A} " v $2\mathbf{A}$ " Variable-Sneed Sander

SHARED FEATURES

- Powerful 12 Amp Motor Provides Professional Power
- Motor is Located Over Platen for Maximum Performance & Perfect Balance
- Designed for Flush Sanding up to Vertical Surfaces
- Variable-Speed Dial is Conveniently Placed on the Handle, Allowing Belt Speed Adjustment from 1,000 to 1,500 SFPM
- Quick-Release Belt-Change Lever
- Fingertip Belt-Tracking Knob for Quick, Accurate Belt Adjustments

MODEL#	UNIQUE TOOL FEATURES
360	• 3" X 24" Belt Size
360VS	• 3" X 24" Belt Size, Variable-Speed
362	• 4" X 24" Belt Size
362V	• 4" X 24" Belt Size, Variable-Speed



BELT SANDERS CONT.

371K

2-1/2" x 14" Compact Belt Sander

FEATURES

- Textured Rubber Body Grip Provides Comfortable Non-Slip Surface
- Flush Side Enables Sanding up to Perpendicular Surface
- Metal Components Provide Durability for Professional Applications
- Dust Sealed, Recessed Switch Offers Accessibility While Minimizing Unintended Turn-Offs
- Removable Auxiliary Handle Offers Better Control When Two-Handed use is Desired
- Cord Exit Grip Offers Auxiliary Gripping for Various Orientations



SPECIALTY SANDERS

7800

Drywall Sander with Dust Collection

FEATURES

- Variable-Speed Dial (1,400-2,000 RPM)
- Built in Dust Collection Hose
- 1-1/4" Vacuum Hose is 13' Long so That Large Areas Can be Sanded in One Set up
- Finish Walls & Ceiling Three to Four Times Faster Than with Conventional Methods
- Lightweight, Easy to Handle
- Operator Can Sand 10' Ceilings without Using Stilts or a Scaffold
- Motor is Located on the Opposite End of the Handle from the Sanding Head for Best Balance & Control
- Patented Foam-Backed Abrasive Sanding Pads Virtually Eliminate Swirl Marks
- Articulating Sanding Head Enables Operator to Sand from Top to Bottom of a Wall or Ceiling without Changing Positions
- $\bullet \ Brush-Type \ Skirt \ Surrounds \ the \ Sanding \ Pad, \ Preventing \ Pad \ from \ Gouging \ Wall \ Joint$
- Powerful Motor Features Serviceable Brushes
- Standard Equipment: Sander, Sanding Pad, 13' Static-Dissipating 1-1/4" Vacuum Hose & Hook & Loop Straps for Mounting Power Cord to Vacuum Hose. Vacuum Not Included



7403

Power Paint Remover

- 8 Amp, AC Only
- Variable-Speed Dial 3.300-4.500 RPM
- Fast, Uniform, Controlled Removal of Paint from Wood, Compositions, & Many Other Surfaces
- Vertical & Horizontal Adjustments for Uniform Removal
- Uses Tungsten Carbide Discs of 24, 36, & 46 Grit
- 100% Ball Bearings
- Adjustable Side Handle Mounts Right or Left
- Standard Equipment: Paint Remover, Side Handle #875042, Back-up Pad #18018, Wrench #48233, 366 Carbide Disc #18027, Allen Wrench, & Operating Manual



SANDERS, STATIONARY & SPECIALTY

PLANER

PC305TP

Planer

FEATURES

- Powerful 15 Amp Motor for Superior Stock Removal
- Two Knife, Quick Change, Solid Steel Cutter, Head Mounted on Ball Bearings, Assures Smooth Operation & Long Life
- High Carbon Steel, Double Edged, Reversible Knives for Twice The Cutting Life
- Patented Cutter Elevation on Four Precision Ground Columns for Superior Cut Stability
- Poly V Belt Cutter Head Drive With Rugged Gearbox/Chain & Sprocket Feed Roller Drive for Maximum Power Transfer



JOINTER

PC160JT

Jointer

FEATURES

- Variable 6,000 to 11,000 RPM Speed Range for a Variety of Material Sizes & Hardness
- Two Knife Cutter Head with Jack Screw Knife Leveling Arrangement
- Self Adjusting Clamp Adjusts Automatically to Material Thickness
- Built-In Cutter Head Lock Facilitates Knife Replacement & Adjustment
- Extra Large Table Provides Ample Work Support & Surfacing Stock up to a Full 6" Wide
- Center Mounted Fence Gives Needed Support Throughout the Cut for Accurate Edge Jointing



VAC & ACCESSORIES

7812

| 10 Gallon Wet/Dry Vacuum

FEATURES

- Powerful 9 Amp Motor
- Vacuum Delivers 99.85% Filtration Efficiency Great for Fine Particulate Pick-up, Like Drywall or Solid-Surface Dust
- Built-in Outlet for use with Power Tools Vacuum Starts Automatically When Tool is Turned on
- Includes 15 Second Vacuum Overrun to Clear Hose When Tool is Turned Off
- Dual Filtration System with Washable Automotive-Type Paper Filter & 2-Ply Ten-Gallon Paper Filter Bag for Dust Pick-up
- Corrosion Resistant Polypropylene Tank
- Large Wheels for Easy Maneuvering
- Convenient Flat Top Surface Tray for Holding Tools While Working
- 83 dBA
- Standard Equipment: Vacuum & Hose



78110

ACCESSORY KIT

INCLUDES

- 2 Suction Tubes
- 1 Bend Tube
- 1 Universal Brush
- 1 Universal Floor Tool
- Crevice Tool



78114 FILTER BAGS



	*
MODEL#	DESCRIPTION
78114	for Model 7810- 3 per pkg, 2 Ply, 5 Gal.
78121	for Model 7812- 3 per pkg, 2 Ply, 10 Gal.
78141	for Model 7814- 3 per pkg,

78121

78115 EXHAUST FILTERS

78117



MODEL#	DESCRIPTION
78115	for Model 7810- 5.7 sq.ft. Washable & Reuseable
78117	for Model 7812 & 7814- 5.7 sq.ft. Washable & Reuseable

DOVETAIL

4210

12" Dovetail Machine

4212

12" Deluxe Dovetail Machine


4216

12" Deluxe Dovetail Jig Combo Kit

SHARED FEATURES

- Durable, Single-Piece Steel Base Design Requires No Assembly & Allows for Clamping or Bolting Directly to the Work Bench
- On-Board Instruction Provides Clear User Guidance for the Various Applications
- Patent Pending Template Alignment Lines & Router Bit Depth Gauges Allow for Quick & Easy Set-up
- · Heavy-Duty Cam-Style Clamps with Sandpaper Backed Locking Bars Provide a Firm Grip of the Wood
- Machined Aluminum Template Provides Superior Cutting Accuracy & Long Term Durability
- Accommodates Stock from 1/4" to 1-1/8" Thick

MODEL #	UNIQUE TOOL FEATURES	
4210	Cuts Half-Blind, Rabbeted Half-Blind, & Sliding Dovetails Includes Template 4211, Router Bit, Template Guide & Lock Nut	
4212	 Cuts Through Dovetails, Box Joints (With Additional Router Bits), Half Blind, Rabbeted Half-Blind, & Sliding Dovetails. Includes Templates 4211, 4213, Two Router Bits, Two Template Guides & Two Lock Nuts 	
4216	Cuts Standard & Mini Through Dovetails, Standard & Mini Box Joints (With Additional Router Bits), Standard & Mini Half-Blind Dovetails, Rabbeted Half-Blind Dovetails, & Sliding Dovetails. Includes Templates 4211, 4213, 4215, Four Router Bits, Four Template Guides & Two Lock Nuts	



4200 Series Dovetail Jig Accessories

MODEL#	DESCRIPTION	APPLICATION
42040	3/4" Template Guide	for use w/ 43776PC bit
42046	5/8" Template Guide	for use w/ 43743PC bit
42037	3/8" Template Guide	for use w/ 43777PC bit
42054	5/16" Template Guide	for use w/ 43014PC bit

for more information on dovetail jigs & accessories, visit deltaportercable.com/jigs


Half-Blind, Rabbeted Half-Blind & Sliding Dovetail Template Kit*

4213

Through Dovetails & Box Joint Template Kit**

4215

Miniature Dovetail Template Kit*



JOINERY

77240

24" OMNIJIG® Joinery System

FEATURES

- Pre-Assembled & Factory Set to Minimize User Set-up Time
- Durable Base Design Allows for Clamping or Bolting Directly onto Work Bench
- Clear & Concise On-Board Instructions Guide the User Through the Various Applications While Significantly Reducing the Need to Refer to Instruction Manual
- Adjustable Finger Template Enables User to Cut Variable-Spaced Half-Blind & Through Dovetails
- Fix-Spaced, Half-Blind Dovetails Can Also be Cut With a Single Pass of the Router on This Versatile Jig
- Adjustable, Split Finger Design Allows User to Change Both Position & Width of the Pins for the Chosen Joint Style

POMILECIAL S

ACCESSORIES



77246 24" Miniature Variable Finger Template



7/248
24" Half-Blind / Sliding
- Tapered
Dovetail Template



DOVETAIL & JOINERY

JOINERY CONT.

OMNIJIG® Joinery System Template Guides

ominista somory oyotom rompiato adiaoo		
MODEL#	DESCRIPTION	
77266 - Template Guide GO	Replacement Template Guide Used for the Cutting of Large Through Dovetails up to 1-1/2" Thick Wood	
77255 - Template Guide G1	Replacement Template Guide Used For The Cutting of Tails in Through Dovetail Applications	
77256 - Template Guide G2	Replacement Template Guide Used for Specific Through, Variable-Spaced & Single-Pass Half-Blind Dovetail Applications	
77257 - Template Guide G3	Replacement Template Guide Used for Specific Variable- Spaced & Single-Pass Half-Blind Dovetail Applications	
77258 - Template Guide G4	Replacement Template Guide Used for Specific Variable- Spaced & Single-Pass Half-Blind Dovetail Applications	

MODEL#	DESCRIPTION
77259 - Template Guide G5	Replacement Template Guide Used for Specific Variable- Spaced & Single-Pass Half-Blind Dovetail Applications
77260 - Template Guide G6	Replacement Template Guide Used for Cutting Pins on Specific Through Dovetail Applications
77261 - Template Guide G7	Replacement Template Guide Used for Specific Miniature Through & Variable-Spaced Half-Blind Dovetail Applications
77262 - Template Guide G8	Replacement Template Guide Used for Specific Miniature Through & Variable-Spaced Half-Blind Dovetail Applications

560

QUIK JIG™ Pocket Hole Joinery System

FEATURES

- Automatic Depth Control System Allows for Easy Set up for Different Material Thicknesses
- Variable-Spaced Bushings Allow a Variety of Positions for the Pocket Holes
- Self Adjusting Clamp Adjusts Automatically to Material Thickness
- Repeatable Clamp Makes Multiple Pieces Quick & Easy
- Screw Length Gauge Recommends the Appropriate Screw Length for Material Thickness
- Built-in Drill Bit Collar Set up Does Not Need to be Changed for Different Material Thicknesses
- Removable Dust Port Can be Hooked up to a Porter Cable Dust Extractor or Standard Vacuum



557

Deluxe Plate Joiner Kit

FEATURES

- 7.5 Amp, 120 Vac Only, 10,000 RPM
- Fence Tilts from O Degrees to 135 Degrees with Positive Adjustable Stop at 90 Degrees
- Precise Micro Height-Adjustment Knob
- Lock-on Trigger
- Height Scale Accurate at Any Angle
- Seven-Position Rotating Depth Stop for FF, #0, #10, #20, Simplex, Duplex, & Max (#6) Biscuits
- Spindle Lock for Easy Blade Changes
- Bale Handle Attached to Fence, Not Motor, for Greater Stability & Added Control During Cuts
- 1" O.D. Dust Port Accepts Standard Bag or Can be Connected to a Vacuum
- Standard Equipment: Plate Joiner, 4" Blade #5558, Centering Plate #888776, Dust Bag #883175, Chip Deflector #886490, Allen Wrench #891869, Carrying Case, & Operating Manual



Plate Joining Biscuits



MODEL#	DESCRIPTION
5550	Box of 1000 - "FF" (13 mm x 30 mm)
5551	Box of 1000 - "0" (16 mm x 47 mm)
5552	Box of 1000 - "10" (20 mm x 52 mm)
5553	Box of 1000 - "20" (24 mm x 58 mm)
5554	"Assorted" (500x"20")(250x"10")(250x"0")



MODEL#	DESCRIPTION	
5560	Tube of 150 - "0" (16 mm x 47 mm)	
5561	Tube of 150 - "10" (20 mm x 52 mm)	
5562	Tube of 150 - "20" (24 mm x 58 mm)	
5563	Tube of 150 - "FF" (13 mm x 30 mm)	
Re-usable container to keen Your hisquits fresh & dry		

Re-usable container to keep Your biscuits fresh & dr

CONSTRUCTION TOOLS



CORDLESS



COMPACT & LIGHTWEIGHT



[†] Maximum initial battery voltage (measured without a workload) is 12 volts. Nominal voltage is 10.8. * 80% capacity for PCL12BLX Lithium Ion Batteries.



LITHIUM

PCL12BLX Lightweight, Compact 12V MAX[†] Battery with 30 Minute Charge Time*

LITHIUM

12v MAX† COMPACT 3/8" DRILL/DRIVER

PCL120DDC-2

- 2-Speed Gearbox
- Adjustable Clutch
- Variable-Speed Trigger
- 7-1/2" Length
- Integral L.E.D. Worklight
- Belt Clip

PECIFICATIONS	
VOLTS	12V MAX [†]
MAX TORQUE	220 inlbs.
RPM	0-315/0-1,200
CHUCK SIZE	3/8" single sleeve
WEIGHT	2.4 lbs. with battery
CHARGE TIME	30 min.*
INCLUDES	(2) PCL12BLX 12V MAX [†] Lithium
	Ion batteries, (1) PCL12C 12V
	MAX† Lithium Ion fast charger,
	(1) belt hook, (1) double ended
	bit tip & (1) storage bag

LITHIUM

12v MAX† COMPACT 1/4" HEX IMPACT DRIVER

PCL120IDC-2

- 1/4" Hex Quick-Release Chuck
- Variable-Speed Trigger
- 6-1/2" Length
- Integral L.E.D. Worklight
- Belt Clip

SPECIFICATIONS	
VOLTS	12V MAX [†]
MAX TORQUE	950 inlbs.
RPM	0–2,400
BPM	0-2,500
CHUCK SIZE	1/4" quick release hex
WEIGHT	2.6 lbs. with battery
CHARGE TIME	30 min.*
INCLUDES	
	(1) PCL12C 12V MAX [†] Lithium Ion fast charger,
	(1) belt hook, (1) PH #2 screwdriving bit,
	& (1) storage bag

LITHIUM







	W 240	No. of the last
SPECIFICATIONS		
VOLTS	12V MAX [†]	12V MAX†
MAX TORQUE	220 inlbs.	950 inlbs.
RPM	0-315/0-1,200	0-2,400
BPM		0-2,500
CHUCK SIZE	3/8" single sleeve	1/4" quick release hex
WEIGHT	2.4 lbs. with battery	2.6 lbs. with battery
CHARGE TIME	30 min.*	30 min.*
INCLUDES	(2) PCL12BLX 12V MAX [†] Lithium Ion batteries, (1) PCL12C 12V MAX [†] Lithium Ion fast charger, (2) belt hooks (1) double ended bit, (1) PH #2 screwdriving bit & (1) storage bag	

LITHIUM

12v MAX† CLAMPSAW*

PCL120CRC-2

- Adjustable Clamping Shoe
- 3-Position Pivoting Handle
- Tool-Free Blade Release
- Compact Size & Lightweight
- Integral L.E.D. Worklight

SPECIFICATIONS	
VOLTS	12V MAX†
SPM	0-3,000
STROKE LENGTH	5/8"
WEIGHT	3.4 lbs. with battery
CHARGE TIME	
INCLUDES	(2) PCL12BLX 12V MAX [†] Lithium Ion batteries, (1) PCL12C 12V MAX [†]
	Lithium Ion fast charger, (1) 4" metal cutting blade, (1) 4" wood





CORDLESS



LITHIUM

12v MAX[†] OSCILLATING MULTI-TOOL KIT PCLI20MTC-2

- Tool-Free Accessory Change
- Variable-Speed Dial
- Integral L.E.D Worklight

SPECIFICATIONS	
VOLTS	12V MAX [†]
OPM	7,500-15,000
OSCILLATING Angle	2.8 Degrees
WEIGHT	2.0 lbs.
INCLUDES	(1) wood blade, (1) wood/metal blade, (1) 1/2 segment wood/ drywall blade, (1) sanding platen, (24) sand paper sheets, (1) grout removal blade, (1) flexible scraper, (1) rigid scraper (1) accessory box, (2) PCL12BLX 12V MAX† Lithium Ion batteries, (1) PCL12C 12V MAX† Lithium Ior charger & (1) storage bag













Available Accessories

CUTTING	SKU	APPLICATION
3	PC3010 1-1/4" PRECISION PLUNGE CUT BLADE	Rough & plunge cutting in plastic, wood & drywall
	PC3011 1-1/4" Wood Plunge Cut Blade	Finish cuts in plastic, hardwood & drywall such as door jambs, moulding & trim, PVC pipe & flooring
*	PC3012 1-1/4" WOOD/METAL PLUNGE CUT BLADE (BI-METAL)	Finish cuts in plastic, hardwood, metal & drywall such as door jambs, moulding & trim, PVC/copper pipe, nails & flooring
	PC3013 4" Flush Cut Blade (HSS)	Cuts openings in drywall, plywood, hardwood & flooring
	PC3014 3/8" Wood/Metal Plunge Cut Blade (Bi-Metal)	Small cuts in plastic, hardwood, metal & drywall such as door jambs, moulding & trim, PVC/copper pipe, nails & flooring
	PC3019 PLUNGE CUT BLADE 3PK: PC3010, PC3011, PC3012	Rough & finish cuts in plastic, hardwood, metal & drywall such as door jambs, moulding & trim, PVC/copper pipe, nails & flooring.
SANDING	SKU	APPLICATION
	PC3005 Sanding Pad (H&L)	For use with PC3001, PC3002
	PC3001 80-120-240g sandpaper 6PK Paint Rem (H&L)	Sands paint & varnish
	PC3002 60-120-240g Sandpaper 6pk wood (H&L)	Sands hardwood materials, softwood materials & metal
SCRAPING	SKU	APPLICATION
	PC3020 Rigid Scraper Blade	Removes adhesive tiles, vinyl flooring & carpet. Scrapes paint, varnish or thinset
	PC3021 Flexible Scraper blade	Removes softer materials such as caulk & glue residue
GRINDING	SKU	APPLICATION
	PC3030 Carbide grout removal blade	Removes grout for tile replacement or repair
	PC3031 Carbide rasp	Rough grinding & shaping of masonry, mortar, wood & adhesives

[†] Maximum initial battery pack voltage (measured without a workload) is 12 volts. Nominal voltage is 10.8.



A SYSTEM YOU CAN BUILD ON™

LITHIUM • NICD



ALL PORTER-CABLE 18V TOOLS ARE COMPATIBLE WITH ANY PORTER-CABLE 18V BATTERY.



Proven Performance PC18B



LITHIUM LX
Lightweight, Compact
& Longer Run-time*
PC18BLX



Exceptional Run-time
& Performance
PC18BLEX



CORDLESS





18v 1/2" DRILL/DRIVER KIT

PCL180CDK-2

- All Metal 1/2" Keyless Chuck
- 2-Speed High Torque/High Speed Gearbox (0-350/ 0-1,500)
- Contoured Handle with Overmold
- Integral L.E.D. Worklight

SPECIFICATIONS	
VOLTS	18V
MAX TORQUE	424 inlbs.
RPM	0-350/0-1,500
WEIGHT	3.8 lbs. weight with PC18BLX battery
CHARGE TIME	30 min.
BATTERY TYPE	Lithium Ion
INCLUDES	(2) PC18BLX 18V Lithium Ion batteries,
	(1) PCXMVC 18V Multi-Chemistry
	charger, (1) double-ended bit & (1)
	storage bag





18v 1/2" NICD DRILL/DRIVER KIT

PC180DK-2

- All Metal 1/2" Keyless Chuck
- High Performance Motor & 2-Speed Gearbox
- Integral L.E.D. Worklight





VOLTS	18V
MAX TORQUE	440 inlbs.
RPM	0-350/0-1,400
WEIGHT	5.1 lbs. weight with PC18B battery
CHARGE TIME	1 hour
BATTERY TYPE	NICD
INCLUDES	(2) PC18B 18V NICD batteries,
	(1) PCMVC 18V NICD 1 hour charger,



- All Metal 1/2" Locking Chuck
- 2-Speed High Torque/ High Speed Gearbox (0-350/0-1,500)
- Hammer Action for Masonry Drilling
- Contoured Handle with Overmold

SPECIFICATIONS	
VOLTS	18V
MAX TORQUE	424 inlbs.
RPM	0-350/0-1,500
BPM	0-25,500
WEIGHT	5.1 lbs. weight with PC18B battery
CHARGE TIME	1 hour
BATTERY TYPE	NICD
INCLUDES	(2) PC18B 18V NICD batteries,
	(1) PCMVC 18V NICD 1 hour charger, (1) double-ended bit, & (1) kit box



LITHIUM

18v 1/4" IMPACT DRIVER KIT PCL180IDK-2

- Qu
- Va
- Int

CHARGE TIME 30 min. BATTERY TYPE Lithium Ion

INCLUDES

PLIOUIDK-	Z	(M)
uick-Releas ariable-Spe	e 1/4" Hex Chuck ed Trigger	
ntegral L.E.D	. Worklight	
PECIFICATIONS		V 700
VOLTS	18V	
MAX TORQUE	1,600 inlbs.	15
RPM	0-2,900	
BPM	0-2,800	LITTER
CHUCK	1/4" quick release hex	

WEIGHT 3.6 lbs. weight with PC18BLX battery

(2) PC18BLX 18V Lithium Ion batteries, (1) PCXMVC 18V Multi-Chemistry

charger, (1) PH #2 screwdriving bit, (1) belt clip & (1) storage bag



18v 1/4" NICD IMPACT DRIVER KIT

PC180IDK-2

- Quick-Release 1/4" Hex Chuck
- Variable-Speed Trigger
- Integral L.E.D. Worklight

_	_
SPECIFICATIONS	
VOLTS	18V
MAX TORQUE	1,600 inlbs.
RPM	0-2,900
BPM	0-2,800
CHUCK	1/4" quick release hex
WEIGHT	4.6 lbs. weight with PC18B battery
CHARGE TIME	1 hour
BATTERY TYPE	NICD
INCLUDES	(2) PC18B 18V NICD batteries,
	(1) PCMVC 18V NICD 1 hour charger, (1) belt clip, (1) PH #2 screwdriving
	bit & (1) storage bag



LITHIUM

18V 4-TOOL COMBO KIT

Drill/Driver, Impact Driver, Reciprocating Saw & Flashlight

PCL418IDC-2



SPECIFICATIONS	PCL180CD	PCL180ID	PCL180RS	PCL180FL
VOLTS	18V	18V	18V	18V
MAX TORQUE	424 inlbs.	1,600 inlbs.		
RPM	0-350/0-1,500	0-2,900		
SPM			0-3,000	
BPM		0-2,800		
STROKE LENGTH			7/8"	
CHUCK	1/2"	1/4" quick release hex		
BULB				5W
WEIGHT	3.8 lbs. with PC18BLX battery	3.6 lbs. with PC18BLX battery	5.2 lbs. with PC18BLX battery	1.8 lbs. with PC18BLX battery
INCLUDES	(1) PC18BLEX 18V Lithium Ion Battery, (1) PC18BLX 18V Lithium Ion Battery, (1)			

(2017a)

DES (1) PC18BLEX 18V Lithium Ion Battery, (1) PC18BLX 18V Lithium Ion Battery, (1) PCXMVC 18V Multi-Chemistry charger, (1) double-ended bit, (1) PH #2 screwdriving bit, (1) 6in. woodcutting blade & (1) storage bag

LITHIUM

18V 4-TOOL COMBO KIT

Drill/Driver, Circular Saw, Reciprocating Saw & Flashlight

PCL418C-2



			1	1
SPECIFICATIONS	PCL180CD	PCL186CS	PCL180RS	PCL180FL
VOLTS	18V	18V	18V	18V
MAX TORQUE	424 inlbs.			
RPM	0-350/0-1,500	3,700		
SPM			0-3,000	
BLADE		6-1/2"		
CUT Capacity		2-1/8" at 0 degrees bevel		
BEVEL CUT Capacity		1-3/4" at 50 degrees bevel		
STROKE LENGTH			7/8"	
CHUCK	1/2"			
BULB				5W
WEIGHT	3.8 lbs. with PC18BLX battery	7.0 lbs. with PC18BLX battery	5.2 lbs. with PC18BLX battery	1.8 lbs. with PC18BLX battery
INCLUDES	(1) PC18BLEX 18V Lithium Ion Battery, (1) PC18BLX 18V Lithium Ion Battery, (1) PCXMVC 18V Multi-Chemistry charger, (1) double-ended bit, (1) 6-1/2" 18T carbide tipped blade, (1) 6" woodcutting blade & (1) storage bag			

LITHIUM

18V 3-TOOL COMBO KIT

Drill/Driver, Impact Driver, & Flashlight

PCL318IDC-2



SPECIFICATIONS	PCL180CD	PCL180ID	PC1800L
VOLTS	18V	18V	18V
MAX TORQUE	424 inlbs.	1,600 inlbs.	
RPM	0-350/0-1,500	0-2,900	
BPM		0-2,800	
CHUCK	1/2"	1/4" quick release hex	
BULB			5W
WEIGHT	3.8 lbs. with PC18BLX battery	3.6 lbs. with PC18BLX battery	1.6 lbs. with PC18BLX battery
INCLUDES	(2) PC18BLX 18V Lithium Ion batteries, (1) PCXMVC 18V Multi-Chemistry charger, (1) double-ended bit, (1) PH #2 screwdriving bit & (1) storage bag		

LITHIUM

18V 2-TOOL COMBO KIT Drill/Driver & Impact Driver

PCCK410L2



	1		
SPECIFICATIONS	PCL180CD	PCL180ID	
VOLTS	18V	18V	
MAX TORQUE	424 inlbs.	1,600 inlbs.	
RPM	0-350/0-1,500	0-2,900	
BPM		0-2,800	
CHUCK	1/2"	1/4" quick release hex	
BULB			
WEIGHT	3.8 lbs. with	3.6 lbs. with	
	PC18BLX battery	PC18BLX battery	
INCLUDES	(2) PC18BLX 18V Lithium Ion batteries,		
	(1) PCXMVC 18V Multi-Chemistry charger,		
	(1) double-ended bit, (1) PH #2 screwdriving bit		
	& (1) storage bag		

CORDLESS COMBO KITS 181



18v 4-TOOL NICD COMBO KIT

Drill/Driver, Impact Driver, Reciprocating Saw & Flashlight











SPECIFICATIONS	PC1800D	PC1800ID	PC1800RS	PC1800L
VOLTS	18V	18V	18V	18V
MAX TORQUE	440 inlbs.	1,600 inlbs.		
RPM	0-350/0-1,400	0-2,900		-
SPM			0-3,000	
BPM		0-2,800		
STROKE LENGTH			7/8"	
CHUCK	1/2"	1/4" quick release hex		
BULB				5W
WEIGHT	5.1 lbs. with battery	4.6 lbs. with battery	6.2 lbs. with battery	2.6 lbs. with battery
INCLUDES	(2) PC18B 18V NICD batteries, (1) PCMVC 18V NICD 1 hour charger, (1) double-ended bit, (1) PH #2 screwdriving bit, (1) 6" woodcutting blade & (1) storage bag			

18v 4-TOOL NICD COMBO KIT

Drill/Driver, Circular Saw, Reciprocating Saw & Flashlight











SPECIFICATIONS	DC1000D	PC186CS	PC1800RS	PC1800L
			FUIDUUKS	T G 10UUL
VOLTS	18V	18V	18V	18V
MAX TORQUE	440 inlbs.			
RPM	0-350/0-1,400	3,700		
SPM			0-3,000	
BLADE		6-1/2"		
CUT Capacity		2-1/8" at 0 degrees bevel		
BEVEL CUT Capacity		1-3/4" at 50 degrees bevel		-
STROKE LENGTH			7/8"	
CHUCK	1/2"			
BULB				5W
WEIGHT	5.1 lbs. with battery	8.0 lbs. with battery	6.2 lbs. with battery	2.6 lbs. with battery
INCLUDES	(2) PC18B 18V NICD batteries, (1) PCMVC 18V NICD 1 hour charger, (1) double-ended bit, (1) 6-1/2" 18T carbide tipped blade, (1) 6" woodcutting blade & (1) storage bag			





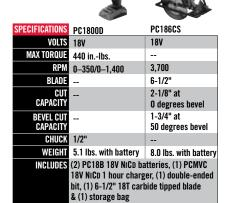


SPECIFICATIONS	PC1800D	PC1800ID
VOLTS	18V	18V
MAX TORQUE	440 inlbs.	1,600 inlbs.
RPM	0-350/0-1,400	0-2,900
BPM		0-2,800
CHUCK	1/2"	1/4" quick release hex
WEIGHT	5.1 lbs. with battery	4.6 lbs. with battery
INCLUDES	(2) PC18B 18V NiCo Batteries, (1) PCMVC 18V NiCo 1 hour charger, (1) double-ended bit, (1) PH #2 screwdriving bit & (1) storage bag	

COMBO KITS cont.

18v 2-TOOL NICD COMBO KIT Drill/Driver & Circular Saw







CORDLESS BARETOOLS




18V BATTERY & CHARGER SOLD SEPARATELY

18v 6-1/2" CIRCULAR SAW W/LASER GUIDE*

PC18CSL

- 6-1/2" Blade
- Bevel Adjustment up to 50 Degrees
- Adjustable Laser Guide
- Electric Brake



18v RECIPROCATING SAW*

PC18RS

- Tool-Free Blade Release
- Variable-Speed Trigger
- Pivoting Shoe
- Compact Design



18V
0-3,000
7/8"
NICD or Lithium Ion
(1) 6" woodcutting blade

18v DETAIL SANDER*

PC18DS

- Dust Sealed Switch
- Detachable Detail Finger
- Tapered Platen
- Contoured Gripping Area w/ Overmold



SPECIFICATIONS	
VOLTS	18V
OPM	10,500
BATTERY TYPE	NICD or Lithium Ion
INCLUDES	(3) 60 grit sandpaper sheets, (3) 120 grit sandpaper sheets, (1) detail finger attachment & (1) vacuum attachment port



18v 4-1/2" CUT-OFF TOOL/ANGLE GRINDER*

PC18AG

- High Torque Motor
- Cast Metal Gear Housing
- 3-Position Adjustable Side Handle



ECIFICATIONS			
VOLTS	18V		
RPM	8,500		
BATTERY TYPE	NICD or Lithium Ion		
INCLUDES	(1) grinding wheel, (2) cut-off wheels, (1) grinding guard, (1) metal cutting guard, (1) side handle & (1) wrench	1	

18v JIG SAW*

PC18JS

- Tool-Free Blade Clamp
- Tool-Free Shoe with, 45 Degree Bevel Stops
- 3-Position Orbital Control
- Durable & Accurate Steel Shoe
- Vacuum Attachment Port



SPECIFICATIONS	
VOLTS	18V
SPM	0-2,50
STROKE LENGTH	3/4"
BATTERY TYPE	NICD o
INGLUES	

r Lithium Ion NCLUDES (1) woodcutting blade & (1) detachable vacuum port



18v 1/2" HAMMERDRILL*

PC18CHD

- All Metal 1/2" Locking Chuck
- 2-Speed High Torque / High Speed Gearbox (0-350/0-1,500)
- Hammer Action for Masonry Drilling
- Variable-Sneed Trigger

Variable opecu migger		
SPECIFICATIONS		
VOLTS	18V	
TORQUE	237 inlbs.	
MAX TORQUE	424 inlbs.	
RPM	0-350/0-1,500	
BPM	0-25,500	
WEIGHT	3.3 lbs.	
BATTERY TYPE	NICD or Lithium Ion	
CAPACITY	1" Wood	
	1/2" Metal & Concrete	
INCLUDES	(1) double-ended bit	

18v 2-SPEED CLOSE QUARTERS DRILL*

PCC520B

- Two Speed Gear Box (0-350/0-1,400)
- Compact Design
- Variable-Speed Trigger
- Single Sleeve 3/8" **Keyless Chuck**
- Integral L.E.D. Worklight

SPECIFICATIONS	
VOLTS	18V
RPM	0-350/0-1,400
WEIGHT	2.4 lbs.
BATTERY TYPE	NICD or Lithium Ion
INCLUDES	(1) double-ended bit



18v IMPACT DRIVER*

PC18ID

- Quick Release 1/4" Hex Chuck
- Variable-Speed Trigger
- 6-1/2" Length
- Integral L.E.D. Worklight

SPECIFICATIONS	
VOLTS	18V
MAX TORQUE	1,600 inlbs.
RPM	0-2,900
BPM	0-2,800
CHUCK	1/4" quick-release hex
BATTERY TYPE	NICD or Lithium Ion
INCLUDES	(1) PH #2 screwdriving bit

18v ROTARY SAW*

PC18SS

- Tool-Free Depth Adjust
- Circle Cutting Template
- 1/4" Collet & 1/8" Collet Included
- Detachable Vacuum Port



VOLTS 18V RPM 26,000 BATTERY TYPE NICD or Lithium Ion INCLUDES (1) 1/4" & (1) 1/8" collets, (1) circle cutting template, (1) collet wrench, (1) 1/8" rotary bit, (1) 1/4" rotary bit & (1)

detachable vacuum port



18v HAND VAC*

PC18HV

- Armor Clad GORE® Filter
- Extension Hose with Crevice Tool
- Works with Vacuum Attachment Ports on Select PORTER-CABLE 18V Tools
- Ergonomic Handle with On-Off Trigger
- Translucent Bowl

SPECIFICATIONS	
VOLTS	18V
BATTERY TYPE	NICD or Lithium Ion
INCLUDES	(1) armor clad GORE® filter,
	(1) flexible extension hose,
	(1) crevice tool &
	(1) universal adaptor



18v CORDLESS / 120v CORDED JOBSITE RADIO*

PC18JR

- · Backlit Digital Tuner with Clock, Preset Memory, Bass Boost & Seek
- Weather Resistant Speakers
- Two Pass-Through 120v AC Outlets
- 3.5 mm Auxiliary Input
- Facy to Uca Buch Button Operation

•	e Easy to Use,	Push-Button Operation
	SPECIFICATIONS	
	DC VOLTS	18V
	AC VOLTS	120V
	AUXILIARY Input	
	AC OUTLET Max amps	10 Amp
	BATTERY TYPE	NICD or Lithium Ion
	INCLUDES	(1) 3.5 mm auxiliary cord



CORDLESS BARETOOLS




18V BATTERY & CHARGER SOLD SEPARATELY

18v INFLATOR*

PCC583B

- Runs Off 18V PORTER-CABLE NiCo or Lithium Ion Battery or Vehicle's 12V Power Adaptor
- High-Pressure & High-Volume Inflation
- Digital LCD Display with Auto Shut Off
- Pressure Gauge



18v BATTERY STATUS GAUGE*

- Fully Automatic State of Charge Indication
- . Illuminated L.E.D. Lights Show Charge Status
- Automatic Shut Off After 15 Seconds

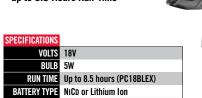


SPECIFICATIONS	
VOLTS	18V
BATTERY TYPE	NICD or Lithium Ion

18v PIVOTING FLASHLIGHT*

PC18FL

- Pivoting Head
- Adjustable Beam
- up to 8.5 Hours Run-Time



18v AREA LIGHT*

PC18AL

- Pivoting Handle & Base
- Light Focus Rotates 360 Degrees
- 13W Low-Heat Fluorescent Light
- Open Hanging Hook

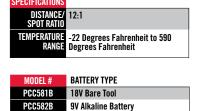
SPECIFICATIONS	
VOLTS	18V
BULB	13W
BATTERY TYPE	NICD or Lithium Ion




PCC581B PCC582B

18v INFRARED THERMOMETER* 9v ALKALINE INFRARED THERMOMETER

- Temperature Indicator Beam Shows Temperature Changes
- 12:1 Distance/Spot Ratio
- Stores up to 10 Readings
- Measures Temperature From -22 Degrees Fahrenheit to 590 Degrees Fahrenheit
- +/- 1.8 Degrees Fahrenheit Accuracy







BATTERIES & CHARGERS

LITHIUM

12v MAX† LITHIUM ION BATTERY

PCL12BLX

OI COII IONI IONO	
VOLTS	12V MAX [†]
AMP HOUR	1.3
WEIGHT	0.4 lbs.



LITHIUM

12v MAX† LITHIUM ION CHARGER

PCL12C

SPECIFICATIONS

LON IOMITORIO	
VOLTS	12V MAX [†]
CHARGE TIME	30 min.*



18v NICD BATTERY

PC18B

SPECIFICATIONS	
VOLTS	18V
AMP HOUR	1.5
WEIGHT	2.0 lbs.



18v NICD BATTERY DOUBLE PACK

PC18B-2

SI LUII IUNI IUNG	
VOLTS	18V
AMP HOUR	1.5
WEIGHT	2.0 lbs.



LITHIUM

18v LX LITHIUM ION BATTERY

PC18BLX

SPECIFICATIONS	
VOLTS	18V
AMP HOUR	1.3
WEIGHT	1.0 lbs.



LITHIUM

18v EX BATTERY

PC18BLEX

SE EGII IGALIGAS	
VOLTS	18V
AMP HOUR	2.6
WEIGHT	1.6 lbs.



LITHIUM

18v LITHIUM ION /NICD **MULTI-CHEMISTRY FAST CHARGER**

PCXMVC

SPECIFICATIONS	
VOLTS	18V
TYPE	NICD or Lithium Ion
CHARGE TIME	30 minute - 1 hour







CORDED



POWER. PERFORMANCE.

PC250MTK

2.5A OSCILLATING MULTI-TOOL KIT

- 2.5 Amp Motor
- Tool-Free Accessory Change
- Variable-Speed Dial

SPECIFICATIONS	
VOLTS	120V AC Only
AMPS	2.5
OPM	10,000-20,000
OSCILLATING ANGLE	2.8 Degrees
WEIGHT	3.2 lbs.
INCLUDES	(1) wood blade, (1) wood/metal blade, (1) precision wood blade, (1) 1/2" segment wood/ drywall blade, (1) sanding platen, (27) sand paper sheets, (1) grout removal blade, (1) flexible scraper, (1) rigid scraper & (1) kit box





Available Accessories

CUTTING	SKU	APPLICATION
1	PC3010 1-1/4" Precision Plunge cut blade	Rough & plunge cutting in plastic, wood & drywall
1	PC3011 1-1/4" WOOD PLUNGE CUT BLADE	Finish cuts in plastic, hardwood & drywall such as door jambs, moulding & trim, PVC pipe & flooring
	PC3012 1-1/4" WOOD/METAL PLUNGE CUT BLADE (BI-METAL)	Finish cuts in plastic, hardwood, metal & drywall such as door jambs, moulding & trim, PVC/copper pipe, nails & flooring
	PC3013 4" Flush Cut Blade (HSS)	Cuts openings in drywall, plywood, hardwood & flooring
	PC3014 3/8" WOOD/METAL PLUNGE CUT BLADE (BI-METAL)	Small cuts in plastic, hardwood, metal & drywall such as door jambs, moulding & trim, PVC/copper pipe, nails & flooring
300	PC3019 PLUNGE CUT BLADE 3PK: PC3010, PC3011, PC3012	Rough & finish cuts in plastic, hardwood, metal & drywall such as door jambs, moulding & trim, PVC/copper pipe, nails & flooring.
SANDING	SKU	APPLICATION
	PC3005 Sanding Pad (H&L)	For use with PC3001, PC3002
	PC3001 80-120-240G SANDPAPER 6PK PAINT REM (H&L)	Sands paint & varnish
	PC3002 60-120-240G SANDPAPER 6PK WOOD (H&L)	Sands hardwood materials, softwood materials & metal

SCRAPING	SKU	APPLICATION
	PC3020 RIGID SCRAPER BLADE	Removes adhesive tiles, vinyl flooring & carpet. Scrapes paint, varnish or thinset
	PC3021 FLEXIBLE SCRAPER BLADE	Removes softer materials such as caulk & glue residue
GRINDING	SKU	APPLICATION
9	PC3030 CARBIDE GROUT REMOVAL BLADE	Removes grout for tile replacement or repair
	PC3031 Carbide Rasp	Rough grinding & shaping of masonry, mortar, wood &

13A 7-1/4" LASER CIRCULAR SAW PC13CSL

- Heavy-Duty 13 Amp Motor
- Ball Bearing Construction
- Laser Guide
- Soft Grip Handle

SPECIFICATIONS	
VOLTS	120V AC only
AMPS	13
RPM	5,000
CUT CAPACITY	2-3/8" cutting capacity at 90 degrees
BEVEL CUT CAPACITY	1-13/16" cutting capacity at 45 degrees
INCLUDES	(1) wrench & (1) 7-1/4" 18T carbide blade

15A 7-1/4" LASER CIRCULAR SAW KIT PC15CSLK

- Heavy-Duty 15 Amp Motor
- Ball Bearing Construction
- Laser Guide
- Soft Grin Handle

Solt drip namine		
SPECIFICATIONS		
VOLTS	120V AC only	
AMPS	15	
RPM	5,000	
CUT CAPACITY	2-3/8" cutting capacity at 90 degrees	
BEVEL CUT CAPACITY	1-13/16" cutting capacity at 45 degrees	
INCLUDES	(1) wrench, (1) rip fence, (1) 7-1/4" 18T	
	carbide blade & (1) storage bag	



adhesives



15A 7-1/4" HEAVY-DUTY CIRCULAR SAW

PC15TCS

- Heavy-Duty 15 Amp Motor
- Ball Bearing Construction
- Cast Aluminum Upper & Lower Guards
- Sturdy Steel Base
- 50 Degree Bevel Capacity

SPECIFICATIONS

VOLTS	120V AC only
AMPS	15
RPM	5,600
CUT CAPACITY	2-3/8" cutting capacity at 90 degrees
BEVEL CUT	1-13/16" cutting capacity at
CAPACITY	45 degrees
INCLUDES	(1) wrench & (1) 7-1/4" 18T carbide blade

4.5A 4-1/2" TRIM SAW

314

- Rugged Worm Gear Drive
- 100% Ball Bearings
- Cuts 1-5/16" at 90 Degrees & 1-1/16" at 45 Degrees

SPECIFICATIONS

Or Lon Tormiono	
VOLTS	120V AC
AMPS	4.5
RPM	4,500
CUT CAPACITY	1-5/16" cutting capacity at 90 degrees
BEVEL CUT Capacity	1-1/16" cutting capacity at 45 degrees
INCLUDES	(1) 20T carbide-tipped riptide blade, (1) blade wrench & (1) kno

8.5A ORBITAL RECIPROCATING SAW PC85TRSOK TIGERSAW

- Heavy-Duty 8.5 Amp Motor
- Orbital Action
- Easy Twist Tool-Free Blade Change

(1) 6" woodcutting blade & (1) kit box

- Variable-Speed Trigger
- 1-1/8" Stroke Length

STROKE LENGTH 1-1/8'
INCLUDES (1) 6"

• Pivoting & Adjustable Shoe



15A 7-1/4" HEAVY-DUTY CIRCULAR SAW KIT

PC15TCSMK

- Heavy-Duty 15 Amp Motor
- Ball Bearing Construction
- Cast Magnesium Shoe
- 9.5 lb. Lightweight Saw
- 55 Degree Bevel Capacity with Stops at 22.5 & 45 Degrees

SPECIFICATIONS	
VOLTS	120V AC only
AMPS	15
RPM	5,600
CUT CAPACITY	2-3/8" cutting capacity at
	90 degrees
BEVEL CUT	1-13/16" cutting capacity at
CAPACITY	45 degrees
INCLUDES	(1) wrench, (1) rip fence, (1) 7-1/4'
	24T carbide tipped thin kerf fram-
	ing blade & (1) kit box

7.5A RECIPROCATING SAW

PC75TRS

- Heavy-Duty 7.5 Amp Motor
- Easy Twist Tool-Free Blade Change
- Variable-Speed Trigger
- 1-1/8" Stroke Length
- Pivoting & Adjustable Shoe



VOLTS 120V AC Only AMPS 7.5 SPM 0-3,200 STROKE LENGTH 1-1/8" INCLUDES (1) 6" woodcutting blade

11.5A RECIPROCATING SAW

9748 TIGERSAW**

- Heavy-Duty 11.5 Amp Motor
- Electronic Variable-Speed
- 1-1/8" Stroke Length
- QUIK-CHANGE™ Blade Clamp
- QUIK-CHANGE™ Front Shoe



SPECIFICATIONS	
VOLTS	120V AC only
AMPS	11.5
SPM	0-2,600
STROKE LENGTH	1-1/8"

11.5A VARIABLE ANGLE TIGERCLAW™

- 9750 TIGERSAW**
- Rear Gear Housing Adjusts
- 13 Positive Stop Locations
- Easy Twist Tool-Free Blade Change



SPECIFICATIONS	
VOLTS	120V AC only
AMPS	11.5
SPM	0-2,900
STROKE LENGTH	1-1/4"

6A ORBITAL JIGSAW

PC600JS

- Heavy-Duty 6 Amp Motor
- 7 Position Speed Dial
- 4 Orbital Settings
- Tool-Free Blade Clamp
- Tool-Free Bevel Adjustments at 0, 15, 30 & 45 Degrees
- Cast Aluminum Shoe with Protective Cover



SPECIFICATIONS	
VOLTS	120V AC only
AMPS	6
SPM	0-3,200
STROKE LENGTH	13/16"
INCLUDES	(.,
	& (1) shoe cover

6A 3/8" VSR DRILL

PC600D

- Heavy-Duty 6 Amp Motor

3/8" Metal

• Integral Belt Clip



7A 1/2" VSR DRILL

PC700D

- Heavy-Duty 7 Amp Motor
- 0-800 RPM Variable-Speed Trigger
- Cast Metal Gear Housing
- 360 Degree Side Handle

AMPS

RPM 0-800

CAPACITY

VOLTS 120V AC only

1-1/2" wood

(1) chuck & key, (1) cast metal side handle

1/2" metal



71	1/9" VCI	r 2-speei	П ЦХММЕ	DNDIII
IA	1/Z V31	1 Z-3F EEI	U NAIVIIVIE	RURILL

PC70THD

עוווט/ט ו	ACCOUNT OF THE PARTY OF THE PAR	3
Heavy-Duty 7 Amp Motor		MAN
2 Speed Settings (0-1,100 / 0-3,100	RPM)	ľ
Dual Mode — Hammer & Drill		
Cast Metal Gear Housing		
Overmold Pistol Grip Handle	- 1	I
360 Degree Side Handle	VIII. /	l

6A HAND PLANER

PC60THPK

- Heavy-Duty 6 Amp Motor
- 11.5" Cast Aluminum Base
- Dual Sided Dust Extraction
- Uses Carbide or HSS Blades



SPECIFICATIONS		
VOLTS	120V AC only	
AMPS	6	
RPM	16,500	
MAX DEPTH OF	5/64"	
CUT		1
MAX RABBIT Depth	15/32"	ľ
INCLUDES	(2) carbide cutting blades,	
	(2) HSS cutting blades, (1) wrench,	
	(1) dust bag, (1) edge guide,	
	(1) vac adaptor, (1) kitbox	



SPECIFICATIONS

VOLTS	120V AC only
AMPS	7
RPM	0-1,100/0-3,100
BPM	52,700
CAPACITY	1-1/4" Wood 1/2" Steel & Concrete
INCLUDES	(1) side handle, (1) chuck & key

CORDED

1500 WATT HEAT GUN

PC1500HG

- Dual Speed Fan Selector
- Integral Hands Free



6A 4-1/2" ANGLE GRINDER

PC60TAG

- Durable 6 Amp Motor
- Cast Metal Gear Housing
- 3-Position Adjustable Side Handle
- Slide Switch



SPECIFICATIONS	
VOLTS	120V AC only
AMPS	6
RPM	11,000
SPINDLE	5/8"-11
INCLUDES	(1) 4 -1/2" grinding wheel, (1) grinding wheel guard, (1) wrench & (1) side handle



7A 4-1/2" ANGLE GRINDER / CUT OFF TOOL

PC60TPAG

- Durable 7 Amp Motor
- Cast Metal Gear Housing
- 3-Position Adjustable Side Handle
- Paddle Switch



SPECIFICATIONS	
VOLTS	120V AC only
AMPS	7
RPM	11,000
SPINDLE	5/8"-11
INGREDIENTS	(1) 4-1/2" grinding guard, (1) grinding wheel, (1) cutting guard, (1) cutting wheel, (1) wrench & (1) side handle



7.5A 4-1/2" SMALL ANGLE GRINDER

PC750AG

- Durable 7.5 Amp Motor
- Cast Metal Gear Case
- 3-Position Side Handle
- Rear Handle Switch



SPECIFICATIONS	
VOLTS	120V AC only
AMPS	7.5
RPM	10,000
SPINDLE	5/8"-11
INCLUDES	(1) 4 -1/2" grinding wheel,
	(1) grinding wheel guard, (1) wrench
	& (1) side handle



15A 14" CHOP SAW


PC14CTSD

- 15 Amp Motor with Replaceable Brushes
- Ball Bearing Construction
- Quick Release Material Clamp
- 45 Degree Miter Capacity
- Front D Handle Design

SPECIFICATIONS	
VOLTS	120V AC only
AMPS	15
RPM	3,800
BLADE DIAMETER	14"
MITER CAPACITY	45 degrees
WEIGHT	35.1 lbs.
INCLUDES	(1) 14" cutting blade
	& (1) wrench







COMPRESSORS



CMB15

- 2.0 SCFM* @ 90 PSI Max Allows for Quick Compressor Recovery Time
- 1.5 Gal. Tank in Shroud is Easy to Carry, Includes Water Drain Valve & Rubber Feet
- 150 PSI Max Tank Pressure Stores More Air in The Tank for Longer Tool Runtimes
- Durable Oil-Free Pump for Long Life & No Maintenance
- Low Amp 120V Motor Starts Easily in Cold Weather or With Extension Cord
- Low Noise At 79 dBA** for a Quieter Work Environment
- . Only 20 lbs. for Easy Portability
- Fully Enclosed Design Provides Protection from Hot or Moving Parts
- 25' Coil Hose & 8 Pc Accessory Kit Facilitate a Number of Inflation Tasks



SPECIFICATIONS	
CUT-OUT MAX	150 PSI
CUT-IN RESTART	120 PSI
AIR DELIVERY @ 40 PSI IS01217	3.0 SCFM
AIR DELIVERY @ 90 PSI IS01217	2.0 SCFM
TANK SIZE	1.5 Gal.
RUNNING HORSEPOWER	0.8 HP
VOLTAGE	120 V
AMPS	10 Amps
PUMP LUBRICATION	Oil-Free Pump
DECIBEL ISO3744	79 dBA
REGULATOR	Yes
GAUGES	2
QUICK-CONNECT COUPLERS	0
PRODUCT WEIGHT	20 lbs.
SHIPPING WEIGHT	24 lbs.

135 PSI Max, 1 Gal. Heavy-Duty Quiet Trim Compressor

C1010

- 0.75 SCFM* Delivered At 90 PSI Max, 1 Gallon Tank & 135 PSI Max Enables Surge Perfomance With Quick Recovery
- Durable, Long Life Maintenance Free Pump for Ease of Use
- Low Amp 120V Motor Starts Easily in Cold Weather or With Extension Cord
- Low 71dBA** for Quiet Operation, 2.6 Amp Draw for Easy Start up
 Reduced Breaker Tripping
- Light Weight (23 lbs.) Compact Design (9" Tall) is Easy to Carry & Store
- High-Flow Regulator for Maximum Performance
- Ball Drain Valve Allows for Quick & Thorough Tank Draining
- Roll Cage & Control Panel Provide Protection to Key Compresor Components
- Convenient Cord Wrap for Easy Storage



SPECIFICATIONS	
CUT-OUT MAX	135 PSI
CUT-IN RESTART	105 PSI
AIR DELIVERY @ 90 PSI IS01217	0.75 SCFM
TANK SIZE	1 Gal.
RUNNING HORSEPOWER	0.3 HP
VOLTAGE	120 V
AMPS	3.5 Amps
PUMP LUBRICATION	Oil-Free Pump
DECIBEL ISO3744	71.5 dBA
REGULATOR	1
GAUGES	2
QUICK-CONNECT COUPLERS	1
PRODUCT WEIGHT	24 lbs.
SHIPPING WEIGHT	29 lbs.

150 PSI Max, 2.5 Gal. Oil-Free Hotdog Compressor

C2025

- 2.6 SCFM* @ 90 PSI Allows for Quick Compressor Recovery Time
- 2.5 Gal. Hotdog Style Tank is Easy to Carry, Includes Water Drain Valve & Rubber Feet
- 150 PSI Max Tank Pressure Stores More Air in The Tank for Longer Tool Runtimes
- Durable Oil-Free Pump for Long Life & No Maintenance
- Low Amp 120V Motor Starts Easily in Cold Weather or With Extension Cord
- . Only 24 lbs. for Easy Portability



SPECIFICATIONS	
CUT-OUT MAX	150 PSI
CUT-IN RESTART	120 PSI
AIR DELIVERY @ 40 PSI IS01217	3.5 SCFM
AIR DELIVERY @ 90 PSI IS01217	2.6 SCFM
TANK SIZE	2.5 Gal.
RUNNING HORSEPOWER	0.8 HP
VOLTAGE	120 V
AMPS	10 Amps
PUMP LUBRICATION	Oil-Free Pump
DECIBEL ISO3744	82 dBA
REGULATOR	Yes
GAUGES	2
QUICK-CONNECT COUPLERS	1
PRODUCT WEIGHT	24 lbs.
SHIPPING WEIGHT	27 lbs.

l 150 PSI Max, 6 Gal. Oil-Free Pancake Compressor C2002-WK 150 PSI Max, 6 Gal. Oil-Free Pancake Compressor with 13 Piece Kit

SHARED FEATURES

- 2.6 SCFM* @ 90 PSI Allows for Quick Compressor Recovery Time
- 6 Gal. Pancake Style Tank for Stability, Includes Water Drain Valve & Rubber Feet
- 150 PSI Max Tank Pressure Stores More Air in The Tank for Longer Tool Runtimes
- Durable Oil-Free Pump for Long Life & No Maintenance
- Low Amp 120V Motor Starts Easily in Cold Weather or With Extension Cord
- . Only 30 lbs. for Easy Portability
- Two Regulated, Factory Installed Air Couplers to Easily Support Two Users
- Shroud, Handle & Console Cover Protects Vital Components, Makes Unit Easier to Carry & Includes Cord Wrap

MODEL #
C2002-W

UNIQUE TOOL FEATURES

 Accessory Kit- 25' X 1/4" PVC Air Hose With Coupler & Plug Assembled, Tire Chuck With Plug Assembled, Blow Gun With Plug Assembled, Tire Gauge, OSHA Safety Nozzle & Four Inflator Adapters







165 PSI Max, 4 Gal. Oil-Free Pancake Compressor

c2004-wk 165 PSI Max, 4 Gal. Oil-Free Pancake Compressor with 25' PU Hose and Fittings

SHARED FEATURES

- 2.6 SCFM* @ 90 PSI for Fast Recovery Time
- 165 PSI Max Pressure, 4 Gal. tank for Longer Tool Runtimes in a More Compact, Lighter Design
- Oil-Free Pump for No Oil Spills/Contamination & Maintenance-Free Operation
- Low Amp 120V Motor Starts Easily in Cold Weather or With Extension Cord
- 75.5 dBA** for a Quieter Work Environment
- Only 29 lbs. for Easy Portability
- Two Regulated, Factory Installed Air Couplers to Easily Support Two Users
- Shroud Includes Heavy-Duty Handle, Cord Wrap & Console Cover to Make Unit Easy to Carry, Manage Cord & Protect Vital Components

М	n	n	¢	r	#
w	۳	יי	۰	۰	π

UNIQUE TOOL FEATURES

C2004-WK

25' X 1/4" Red Polyurethane Hose (With Factory Installed Coupler & Plug) for Light Weight, Abrasion Resistance, Flexibility & High Visibility



SPECIFICATIONS	
CUT-OUT MAX	165 PSI
CUT-IN RESTART	135 PSI
AIR DELIVERY @ 40 PSI IS01217	3.3 SCFM
AIR DELIVERY @ 90 PSI IS01217	2.6 SCFM
TANK SIZE	4 Gal.
RUNNING HORSEPOWER	0.8 HP
VOLTAGE	120 V
AMPS	10 Amps
PUMP LUBRICATION	Oil-Free Pump
DECIBEL ISO3744	75.5 dBA
REGULATOR	Yes
GAUGES	2
QUICK-CONNECT COUPLERS	2
PRODUCT WEIGHT	29 lbs.
SHIPPING WEIGHT	33 lbsC2004 34 lbsC2004-WK





COMPRESSORS & FASTENERS



SKU #	GAUGE	ТҮРЕ	LENGTH	QTY
PFN16125-1	16	FINISH NAILS	1-1/4"	1000
PFN16150	16	FINISH NAILS	1-1/2"	2500
PFN16150-1	16	FINISH NAILS	1-1/2"	1000
PFN16175	16	FINISH NAILS	1-3/4"	2500
PFN16200	16	FINISH NAILS	2"	2500
PFN16200-1	16	FINISH NAILS	2"	1000
PFN16250	16	FINISH NAILS	2-1/2"	2500
PFN16250-1	16	FINISH NAILS	2-1/2"	1000
FN16PP	16	FINISH NAILS	1-1/4", 2", 2-1/2"	900
PPH23063	23	SLIGHT HEAD PINS	5/8"	2000
PPH23075	23	SLIGHT HEAD PINS	3/4"	2000
PPH23100	23	SLIGHT HEAD PINS	1"	2000
PPH23125	23	SLIGHT HEAD PINS	1-1/4"	2000
PPH23138	23	SLIGHT HEAD PINS	1-3/8"	2000
PPN23050	23	HEADLESS PINS	1/2"	2000
PPN23063	23	HEADLESS PINS	5/8"	2000
PPN23075	23	HEADLESS PINS	3/4"	2000
PPN23100	23	HEADLESS PINS	1"	2000
PPN23125	23	HEADLESS PINS	1-1/4"	2000
PPN23138	23	HEADLESS PINS	1-3/8"	2000
PN23PP	23	HEADLESS PINS	1/2", 3/4", 1"	900
PNS18050	18	1/4" CROWN STAPLES	1/2"	5000
PNS18063	18	1/4" CROWN STAPLES	5/8"	5000
PNS18075	18	1/4" CROWN STAPLES	3/4"	5000
PNS18088	18	1/4" CROWN STAPLES	7/8"	5000
PNS18088-1	18	1/4" CROWN STAPLES	7/8"	1000
PNS18100	18	1/4" CROWN STAPLES	1"	5000
PNS18100-1	18	1/4" CROWN STAPLES	1"	1000
PNS18125	18	1/4" CROWN STAPLES	1-1/4"	5000
PNS18125-1	18	1/4" CROWN STAPLES	1-1/4"	1000
PNS18150	18	1/4" CROWN STAPLES	1-1/2"	5000
NS18PP	18	1/4" CROWN STAPLES	1/2", 3/4", 1"	900
PUS12G	22	3/8" CROWN UPHOLSTRY STAPLES	1/2"	10,000
PUS38G	22	3/8" CROWN UPHOLSTRY STAPLES	3/8"	10,000
PUS58G	22	3/8" CROWN UPHOLSTRY STAPLES	5/8"	10,000

18 Ga. 1-3/8" Brad Nailer Kit

BN138

- Long Life Maintenance-Free Motor to Keep from Staining The Work Surface
- Internal Piston Catch for Consistent Max Power on Every Shot
- Rear Exhaust to Keep Contaminants Away from Work
- Drives 18 Ga. Nails from 5/8" to 1-3/8" Length
- Tool-Free Depth-Of-Drive Adjustment With Detents for Proper Setting of Nail Heads



SPECIFICATIONS	
MAGAZINE CAPACITY	100 Nails
FIRING MODES	Sequential Fire
JAM CLEARANCE	Front Opening Quick Release Nose
OPERATING PRESSURE	70 – 120 PSI
FASTENER TYPE	18 Ga. Brad Nails
FASTENER RANGE	5/8" to 1-3/8"
LENGTH	10.2"
HEIGHT	8.4"
PRODUCT WEIGHT	2.4 lbs.
SHIPPING WEIGHT	6 lbs.

18 Ga. 2" Brad Nailer Kit

BN200B

- Long Life Maintenance-Free Motor to Keep from Staining The Work Surface
- Internal Piston Catch for Consistent Max Power on Every Shot
- Rear Exhaust to Keep Contaminants Away from Work
- Drives 18 Ga. Nails from 5/8" to 2" Length
- Tool-Free Depth-Of-Drive Adjustment With Detents for Proper Setting of Nail Heads



SPECIFICATIONS	
MAGAZINE CAPACITY	100 Nails
FIRING MODES	Sequential Fire
JAM CLEARANCE	Front Opening Quick Release Nose
OPERATING PRESSURE	70 – 120 PSI
FASTENER TYPE	18 Ga. Brad Nails
FASTENER RANGE	5/8" to 2"
LENGTH	10.4"
HEIGHT	9.75"
PRODUCT WEIGHT	2.6 lbs.
SHIPPING WEIGHT	6.125 lbs.

16 Ga. 2-1/2" Finish Nailer Kit

FN250C

- Maintenance-Free Motor Designed to Deliver Long Life
- Internal Piston Catch for Consistent Max Power on Every Shot
- Tool-Free Depth-Of-Drive Adjustment With Detents for Proper Setting of Nail Heads
- Drives 16 Ga. "FN" Style Finish Nails from 1" to 2-1/2" Length
- Tool-Free Jam Release Mechanism for Easy Nail Removal



SPECIFICATIONS	
MAGAZINE CAPACITY	100 Nails
FIRING MODES	Sequential Fire
JAM CLEARANCE	Front Opening Quick Release Nose
OPERATING PRESSURE	70 – 120 PSI
FASTENER TYPE	16 Ga. Finish Nails
FASTENER RANGE	1" to 2-1/2"
LENGTH	11.8"
HEIGHT	10.6"
PRODUCT WEIGHT	3.85 lbs.
SHIPPING WEIGHT	10.07 lbs.

15 Ga. 2-1/2" Angle Finish Nailer Kit

DA250C

- Maintenance-Free Motor Designed to Deliver Long Life
- Internal Piston Catch for Consistent Max Power on Every Shot
- Tool-Free Depth-Of-Drive Adjustment With Detents for Proper Setting of Nail Heads
- Drives 15 Ga. "DA" Style Angle Finish Nails from 1" to 2-1/2" Length
- Tool-Free Jam Release Mechanism for Easy Nail Removal



SPECIFICATIONS	
MAGAZINE CAPACITY	100 Nails
FIRING MODES	Sequential Fire
JAM CLEARANCE	Front Opening Quick Release Nose
OPERATING PRESSURE	70 – 120 PSI
FASTENER TYPE	15 Ga. "DA" Angle Finish Nails
FASTENER RANGE	1" to 2-1/2"
LENGTH	13"
HEIGHT	11.5"
PRODUCT WEIGHT	3.85 lbs.
SHIPPING WEIGHT	10.55 lbs.



NS100B

- Long Life Maintenance-Free Motor to Keep from Staining The Work Surface
- Internal Piston Catch for Consistent Max Power on Every Shot
- Rear Exhaust to Keep Contaminants Away from Work
- Drives 18 Ga. Staples With 1/4" Crown from 1/2" to 1" Length
- Tool-Free Depth-Of-Drive Adjustment With Detents for Proper Setting of Staples



SPECIFICATIONS	
MAGAZINE CAPACITY	100 Nails
FIRING MODES	Sequential Fire
JAM CLEARANCE	Split Nose Design
OPERATING PRESSURE	70 – 120 PSI
FASTENER TYPE	18 Ga. 1/4" Crown Staple
FASTENER RANGE	1/2" to 1"
FASTENER RANGE	1/2 (0 1
LENGTH	8.76"
HEIGHT	10.25"
PRODUCT WEIGHT	2.6 lbs.
SHIPPING WEIGHT	6.5 lbs.

18 Ga. 1-1/2" Narrow Crown Stapler Kit

NS150B

- Long Life Maintenance-Free Motor to Keep from Staining The Work Surface
- Internal Piston Catch for Consistent Max Power on Every Shot
- Rear Exhaust to Keep Contaminants Away from Work
- Drives 18 Ga. Staples With 1/4" Crown from 1/2" to 1-1/2" Length
- Tool-Free Depth-Of-Drive Adjustment With Detents for Proper Setting of Staples



SPECIFICATIONS	
MAGAZINE CAPACITY	100 Nails
FIRING MODES	Sequential Fire
JAM CLEARANCE	Split Nose Design
OPERATING PRESSURE	70 – 120 PSI
FASTENER TYPE	18 Ga. 1/4"
TASTERER TITE	Crown Staple
FASTENER RANGE	1/2" to 1-1/2"
LENGTH	9.9"
HEIGHT	10.3"
PRODUCT WEIGHT	2.8 lbs.
SHIPPING WEIGHT	6.75 lbs.

3-1/2" Clipped-Head Framing Nailer Kit

FC350A

- Uses 30 Degree to 34 Degree 2" to 3-1/2" X .113" to .131" Paper Collated Clipped-Head Framing Nails
- Power to Drive Nails (Up to 3-1/2" X .131") Into Engineered Lumber
- Compact Body Design for Better Balance & Style
- Consistent Power on Every Shot With Internal Piston Catch Mechanism
- Selectable Trigger Restrictive or Contact Actuation Mode



SPECIFICATIONS	
MAGAZINE CAPACITY	80 Nails
FIRING MODES	Selectable Trigger restrictive or contact actuation mode
OPERATING PRESSURE	70 – 120 PSI
FASTENER TYPE	30 Degree – 34 Degree Clipped Head
FASTENER RANGE	2" to 3-1/2" x .113" to .131"
LENGTH	18.4"
HEIGHT	14.25"
PRODUCT WEIGHT	8 lbs.
SHIPPING WEIGHT	14 lbs.

3-1/2" Round Head Framing Nailer Kit

FR350A

- Uses 20 Degree to 22 Degree Nails, 2" to 3-1/2" X .113" to .148" Plastic Collated Round-Head Framing Nails
- Power to Drive Nails (Up to 3-1/2" X .131") Into Engineered Lumber
- Compact Body Design for Better Balance & Style
- Consistent Power on Every Shot With Internal Piston Catch Mechanism
- Selectable Trigger Restrictive or Contact Actuation Mode



SPECIFICATIONS	
MAGAZINE CAPACITY	64 Nails
FIRING MODES	Selectable Trigger restrictive or contact actuation mode
OPERATING PRESSURE	70 – 120 PSI
FASTENER TYPE	21 Degree Round Head
FASTENER RANGE	2" to 3-1/2" x .113" to .148"
LENGTH	19.5"
HEIGHT	14"
PRODUCT WEIGHT	8 lbs.
SHIPPING WEIGHT	15 lbs.

16 Ga. Medium Crown Stapler Kit

MS200

- Drives Senco Type "N" Wire 16 Ga. 7/16" Crown Staples from 1" to 2" Long
- Powerful Piston With TEFLON® Ring Design That Prevents Cylinder Bore Scuffing

 Lasts Far Longer Than Conventional "0" Rings
- Tool-Free Adjustable Exhaust
- Open Top-Load Hard Coat Anodized Magazine With Push-Button Follower Accommodates Two 70-Staple Strips or Three 50-Staple Strips
- Selectable Trigger Restrictive or Contact Actuation Mode



SPECIFICATIONS	
MAGAZINE CAPACITY	150 Staples
FIRING MODES	Selectable Trigger restrictive or contact actuation mode
JAM CLEARANCE	Lever Type Quick Release Nose
OPERATING PRESSURE	70 – 120 PSI
FASTENER TYPE	16 Ga. 7/16" Crown Staple
FASTENER RANGE	1" to 2"
LENGTH	14.125"
HEIGHT	10.75"
PRODUCT WEIGHT	5.875 lbs.
SHIPPING WEIGHT	10.55 lbs.

2-1/2" Coil Nailer Kit

COIL250

- Drives Standard 15 Degree Wire-Collated Coil Framing Nails from 1-1/2" to 3-1/2" X .099" to .131" Diameter
- · Lightweight Magnesium Housing
- Powerful, High-Performance Motor With Tool-Free Adjustable Exhaust
- Refined Feed Mechanism Includes Double Cams & Guides & Quick-Adjust Support for All Nail Lengths
- Depth-Of-Drive Adjustment for Proper Setting of Nail Heads



SPECIFICATIONS	
MAGAZINE CAPACITY	225 – 300 Nails
FIRING MODES	Selectable Trigger restrictive or contact actuation mode
JAM CLEARANCE	Door Opening Quick Release
OPERATING PRESSURE	70 – 120 PSI
FASTENER TYPE	15 Degree Wire Collated Coil Framing Nails
FASTENER RANGE	1-1/2" to 2-1/2" x .099" to .120"
LENGTH	11"
HEIGHT	14"
PRODUCT WEIGHT	6 lbs.
SHIPPING WEIGHT	11.95 lbs.

Palm Nailer Kit

PN650

- Capacity from 1-1/4" to 6-1/2" (3D to 70D)
- Comes With Four Different Nose Tips
- "No Mar" Finish Tip: for Finish Nail up to 3D
- Magnetic Tip: for Driving 3D to 16D Common Nails
- Standard Tip: for Common Nails up to 70D
- Steel Hammer Tip: for Mouldings, Dowels, & Automotive Body Work



SPECIFICATIONS	
FIRING MODES	Multi Blow 2300 BPM@100 PSI
OPERATING PRESSURE	50 – 120 PSI
FASTENER RANGE	1-1/4" to 6-1/2"
LENGTH	4.5"
HEIGHT	5"
PRODUCT WEIGHT	2.5 lbs.
SHIPPING WEIGHT	6 lbs.

1-3/4" Roofing Coil Nailer

RN175A

- Drives 15 Degree Wire Collated Roofing Nails from 7/8" to 1-3/4"
- Two Feed Pawls Provide a Reliable Nail Feed Mechanism
- Compact Body Design for Better Balance & Style
- . Consistent Power on Every Shot With Internal Piston Catch Mechanism
- Selectable Trigger Sequential or Contact Actuation Mode



SPECIFICATIONS	
MAGAZINE CAPACITY	120 Nails
FIRING MODES	Selectable Trigger restrictive or contact actuation mode
JAM CLEARANCE	Door Opening Quick Release
OPERATING PRESSURE	70 – 120 PSI
FASTENER TYPE	15 Degree Wire Collated Coil Roofing Nails
FASTENER RANGE	7/8" to 1-3/4" x .120
LENGTH	11.75"
HEIGHT	10.5"
PRODUCT WEIGHT	5 lbs.
SHIPPING WEIGHT	12.8 lbs.



US58

- Uses Standard SENCO® "C" Type, 22 Ga. 3/8" Crown Staples from 1/4" to 5/8" Long
- . Small & Lightweight for Ease of Operation
- 1" Nose Extension for Limited Clearance Fastening
- Steel Top Cap for Durability
- Rear Exhaust Port Channels Air & Tool Oil/Condensation Away from User



SPECIFICATIONS	
MAGAZINE CAPACITY	185 Staples
FIRING MODES	Trigger
OPERATING PRESSURE	70 – 120 PSI
FASTENER TYPE	22 Ga. 3/8" Crown Staple
FASTENER RANGE	1/4" to 5/8"
LENGTH	6"
HEIGHT	9"
PRODUCT WEIGHT	2 lbs.
SHIPPING WEIGHT	2.725 lbs.
.,,	

23 Ga. 1" Pin Nailer Kit

PIN100

- Uses 23 Ga. Micro Pin Nails from 1/2" to 1" Long Similar to SENCO® Models
- Tool Automatically Adjusts for Different Fastener Lengths for Easier Loading & Less Problems With Pins out of Spec
- Convenient Bottom-Load Magazine Holds 170 Micro Pin Nails
- Dual Trigger Feature
- Low Nail Reload Indicator



SPECIFICATIONS	
MAGAZINE CAPACITY	170 Pins
FIRING MODES	Dual Trigger Feature
OPERATING PRESSURE	60 - 100 PSI
FASTENER TYPE	23 Ga. Pin Nails
FASTENER RANGE	1/2" to 1"
LENGTH	6.25"
HEIGHT	9"
PRODUCT WEIGHT	2 lbs.
SHIPPING WEIGHT	4.14 lbs.

23 Ga. 1-3/8" Pin Nailer Kit

PIN138

- Uses 23 Ga. Headless & Slight Head Pin Nails from 5/8" to 1-3/8" Length
- Long Life Maintenance-Free Motor to Keep from Staining The Work Surface
- Consistent Power & Penetration to Sink 1-3/8" Nail Sub-Flush Into Oak
- Rear Exhaust to Keep Contaminates Away from Work
- Dry-Fire Lock-Out Alerts User to Re-Load Nails & Eliminates Empty Nail
- Includes: Nailer, 2000 Pin Nails of 3/4", 1/4" Plug With Cap, Wrench, & Carrying Case



SPECIFICATIONS	
MAGAZINE CAPACITY	130 pins
FIRING MODES	Dual Trigger feature
OPERATING PRESSURE	60 - 100 PSI
FASTENER TYPE	23 Ga. Headless and Slight Head Pin Nails
FASTENER RANGE	5/8" to 1-3/8"
LENGTH	9.5"
HEIGHT	7.5"
PRODUCT WEIGHT	2.2 lbs.
SHIPPING WEIGHT	4.25 lbs.





Finish Nailer/Brad Nailer/Stapler Compressor Combo Kit

PC3PAK

- . Innovative Shroud Allows for Better Protection & Portability
- 150 PSI Max Allows Users to Drive More Nails Than a Traditional 135 Max PSI Compressor
- 6 Gal. Tank Allows Users to Drive a Large Quantity of Nails on a Single Tank Charge
- FN250C Uses Standard 16 Ga. Finish Nails from 1" to 2-1/2" Long
- BN138 Uses Standard 18 Ga. Brad Nails from 5/8" to 1-3/8" Long
- NS100B Uses Standard 18 Ga., 1/4" Crown Staples from 1/2" to 1" Long



SPECIFICATIONS			
CUT-OUT MAX	150 PSI		
CUT-IN RESTART	120 PSI		
AIR DELIVERY @ 40 PSI	3.5 SCFM		
IS01217	J.J 361 M		
AIR DELIVERY @ 90 PSI	2.6 SCFM		
IS01217	2.0 301 M		
TANK SIZE	6 Gal.		
RUNNING HORSEPOWER	0.8 HP		
VOLTAGE	120 V		
AMPS	10 Amps		
PUMP LUBRICATION	Oil-Free Pump		
DECIBEL IS03744	82 dBA		
REGULATOR	Yes		
	18 Ga. Brad, 18		
GAUGES	Ga. Staples, 16 Ga.		
	Finish		
QUICK-CONNECT COUPLERS	2		
NUMBER of TOOLS in KIT	3		
PRODUCT WEIGHT	34 lbs.		
SHIPPING WEIGHT	55 lbs.		

2-1/2" Finish Nailer Compressor Combo Kit

PC1PAK

- . Innovative Shroud Allows for Better Protection & Portability
- 150 PSI Max Allows Users to Drive More Nails Than a Traditional 135 Max PSI Compressor
- 6 Gal. Tank Allows Users to Drive a Large Quantity of Nails on a Single Tank Charge
- FN250C Uses Standard 16 Ga. Finish Nails from 1" to 2-1/2" Long
- Maintenance-Free Motor Designed to Deliver Long Life



SPECIFICATIONS	
CUT-OUT MAX	150 PSI
CUT-IN RESTART	120 PSI
AIR DELIVERY @ 40 PSI IS01217	3.5 SCFM
AIR DELIVERY @ 90 PSI IS01217	2.6 SCFM
TANK SIZE	6 Gal.
RUNNING HORSEPOWER	0.8 HP
VOLTAGE	120 V
AMPS	10 Amps
PUMP LUBRICATION	Oil-Free Pump
DECIBEL ISO3744	82 dBA
REGULATOR	Yes
GAUGES	16 Ga. Finish
QUICK-CONNECT COUPLERS	2
NUMBER of TOOLS in KIT	1
PRODUCT WEIGHT	34 lbs.
SHIPPING WEIGHT	45 lbs.
·	

1-3/8" Brad Nailer Compressor Combo Kit

CF6111

- Innovative Shroud Allows for Better Protection & Portability
- 150 PSI Max Allows Users to Drive More Nails Than a Traditional 135 Max PSI Compressor
- 6 Gal. Tank Allows Users to Drive a Large Quantity of Nails on a Single Tank Charge
- BN138 Uses Standard 18 Ga. Brad Nails from 5/8" to 1-3/8" Long

• Maintenance-Free Motor Designed to Deliver Long Life



SPECIFICATIONS		
CUT-OUT MAX 1	50 PSI	
CUT-IN RESTART 1	20 PSI	
AIR DELIVERY @ 40 PSI IS01217	3.5 SCFM	
AIR DELIVERY @ 90 PSI IS01217	2.6 SCFM	
TANK SIZE 6	Gal.	
RUNNING HORSEPOWER O	1.8 HP	
VOLTAGE 1	20 V	
AMPS 1	0 Amps	
PUMP LUBRICATION 0	il-Free Pump	
DECIBEL ISO3744 8	32 dBA	
REGULATOR Y	'es	
GAUGES 1	8 Ga. Brad	
QUICK-CONNECT COUPLERS 2	!	
NUMBER of TOOLS in KIT 1		
PRODUCT WEIGHT 3	4 lbs.	
SHIPPING WEIGHT 4	2 lbs.	

COMBO KITS



CF6121

- Innovative Shroud Allows for Better Protection & Portability
- 150 PSI Max Allows Users to Drive More Nails Than a Traditional 135 Max PSI Compressor
- 6 Gal. Tank Allows Users to Drive a Large Quantity of Nails on a Single Tank Charge
- BN200B Uses Standard 18 Ga. Brad Nails from 5/8" to 2" Long
- Maintenance-Free Motor Designed to Deliver Long Life



SPECIFICATIONS	
CUT-OUT MAX	150 PSI
CUT-IN RESTART	120 PSI
AIR DELIVERY @ 40 PSI IS01217	3.5 SCFM
AIR DELIVERY @ 90 PSI IS01217	2.6 SCFM
TANK SIZE	6 Gal.
RUNNING HORSEPOWER	0.8 HP
VOLTAGE	120 V
AMPS	10 Amps
PUMP LUBRICATION	Oil-Free Pump
DECIBEL ISO3744	82 dBA
REGULATOR	Yes
GAUGES	18 Ga. Brad
QUICK-CONNECT COUPLERS	2
NUMBER of TOOLS in KIT	1
PRODUCT WEIGHT	34 lbs.
SHIPPING WEIGHT	42 lbs.

Finish Nailer/Brad Nailer Compressor Combo Kit

CF6221

- Innovative Shroud Allows for Better Protection & Portability
- 150 PSI Max Allows Users to Drive More Nails Than a Traditional 135 Max PSI Compressor
- 6 Gal. Tank Allows Users to Drive a Large Quantity of Nails on a Single Tank Charge
- FN250C Uses Standard 16 Ga. Finish Nails from 1" to 2-1/2" Long
- BN138 Uses Standard 18 Ga. Brad Nails from 5/8" to 1-3/8" Long



SPECIFICATIONS	
CUT-OUT MAX	150 PSI
CUT-IN RESTART	120 PSI
AIR DELIVERY @ 40 PSI IS01217	3.5 SCFM
AIR DELIVERY @ 90 PSI IS01217	2.6 SCFM
TANK SIZE	6 Gal.
RUNNING HORSEPOWER	0.8 HP
VOLTAGE	120 V
AMPS	10 Amps
PUMP LUBRICATION	Oil-Free Pump
DECIBEL ISO3744	82 dBA
REGULATOR	Yes
GAUGES	18 Ga. Brad, 16 Ga. Finish
QUICK-CONNECT COUPLERS	2
NUMBER of TOOLS in KIT	2
PRODUCT WEIGHT	34 lbs.
SHIPPING WEIGHT	50 lbs.





ACCESSORIES



SERVICE CENTERS

PORTER-CABLE FACTORY OWNED SERVICE CENTERS

ITY/STATE/ZIP	ADDRESS	ARE!	PHONE	CITY/STATE/ZIP ADDRESS	ARE	A PHONI
LABAMA				NEVADA		
irmingham, 35209	321 Valley Ave - Suite B	205	942-0538	Las Vegas, 891185565 South Decatur Blvd - Su	ite 103 702	889-60
lobile, 36693	732 Lakeside Drive	251	602-1000	NEW JERSEY	702	000 0
LASKA	702 Lancside Diffe	201	002 1000	Elmwood Park, 07407 213 Route 46 W Suite 4	201	475-35
nchorago 00503	4831 Old Seward Hwy - Suite 103	907	561-7181	NEW MEXICO	201	4/5-50
RIZONA	4651 Old Seward Hwy - Suite 105	307	301-7101		ENE	884-10
	4001 Foot Ddung Cuito D 11	cna	127 1200	Albuquerque, 87110-3233 5617 Menaul Blvd N.E.	505	004-10
	4001 East Bdwy - Suite B-11	602	437-1200	NEW YORK	710	004.0
RKANSAS			070 0040	Buffalo, 14209-1297 881 West Delavan Ave	716	884-6
orth Little Rock, 72113	9600 Maumelle Blvd	501	372-3040	Woodside, 11377-4741 56-15 Queens Blvd	718	335-1
ALIFORNIA				Rochester, 14623-2594 2969 West Henrietta Rd	585	424-13
an Diego, 92111	7290 Clairemont Mesa Blvd	858	279-2011	Happauge, 11788 180 Oser Ave - Suite 100	631	952-20
ayward, 94545	2512 Tripaldi Way	510	783-3959	Latham, 12110-2497 836 Troy-Schenectady Rd	518	785-1
	1119 North Kraemer Blvd	714	414-0369	NORTH CAROLINA		
orth Highlands, 95660		916	344-3520	Charlotte, 28208 3557-B Wilkinson Blvd	704	392-0
ntario 91761	1352 South Grove Ave - Suite B	909	930-1437	Greensboro, 274073402 West Wendowver Ave - S		852-1
OLORADO	1002 Oddin Grove Ave Odrice B	505	300 1107	Raleigh, 27604-3235 2930 Capital Blvd	919	878-0
onvor 2022	700 West Mississippi Ave - Unit B1	303	922-8325	OHIO	313	0/0 0
	700 West Mississiphi Ave - Offic DI	303	322-0323		440	042.0
ONNECTICUT	CCC Ciles Deems Hum	000	EC3	Parma, 44130	440	
ethersfield, 06109-3001.	.662 Silas Deane Hwy	860	563-5800	Cincinnati, 45241-1896 2310 East Sharon Rd	513	772-3
LORIDA				Columbus, 432291948 Schrock Rd	614	
avie, 33314	4343 South State Rte 7 - Unit 107	954	321-6635	Maumee, 435373661 Briarfield Blvd	419	867-8
mpa, 33634	4909 West Waters Ave	813	884-0434	OKLAHOMA		
cksonville, 32205-4898	.920 Cassat Ave	904	781-2253	Oklahoma City, 73139 8507 South Western	405	634-8
lando, 32807	6100 Hanging Moss Rd - Suite 520	407	657-0474	Tulsa, 74146 11414 East 51st St - Unit C	918	249-8
est Palm Beach, 33415	4645 Gun Club Rd - Suite 27	561	689-3247	OREGON		
ORGIA	TO TO GUIL GIAD THE GUILG ET	001		Portland, 97230 14811 Northeast Airport Way	- Suite 600 503	255-6
	6115-C Jimmy Carter Blvd	770	246-1710	PENNSYLVANIA	ounto ooo ooo	200 (
AWAII	office Diva	770	240 1/10	Philadelphia, 191482715 South Front St	215	271-5
	111 Sand Island Access Rd - Suite R-17	000	842-9925	Dittohurgh 15201 2224 Donn Avo		
	111 Sanu Islanu Access Ru - Suite R-1/	000	042-9923	Pittsburgh, 15201 3234 Penn Ave	412	642-0
LINOIS	0004 W 4000 LO O V. D	700	044 4500	Whitehall, 18052-4522 2242 MacArthur Rd	610	435-9
nley Park, 604/7	8201 West 183Rd St - Suite P	708	614-1596	Philadelphia, 19154 2841 Southampton Rd	215	856-7
ensenville, 60106	800 Thorndale Ave	630	521-1097	York, 174022201 Industrial Hwy	717	755-3
IDIANA				SOUTH CAROLINA		
dianapolis, 46224-3707	5999 Crawfordsville Rd	317	243-8308	North Charleston, 29405 4365 Dorchester Rd - Suite 10)4 843	745-9
IWA .				Greenville, 29605 1259 South Pleasantburg Dr -	Unit C 864	299-8
es Moines. 50310	3408 Merle Hay Rd - Suite A	515	270-1340	TENNESSEE		
ANSAS				Memphis, 381332686 Kirby-Whitten Rd - Suite	102 901	384-8
verland Park, 66214	9201 Ouivira Rd	913	495-4330	Nashville, 37210746 Fesslers Ln	615	242-1
ichita, 62713	2323 Southwest St	316	943-1271	Knoxville, 37917-2699 4118 North Broadway	865	688-0
ENTUCKY	2333 Southwest St	310	343-12/1	TEXAS	000	000-0
ouisville, 40213	2001 Forn Vollay Dd	EUO	200 2740	Carrollton, 75006	110 070	116.0
	2001 Ferri Valley Ru	302	380-3748			446-2
DUISIANA	1001 11 11 12 10 11 15		000 0107	Houston, 77022-2122 536 East Tidwell Rd	713	
	1801 Airline Dr - Suite D		832-2187	San Antonio, 78216 1218 Arion Parkway - Suite 11		732-1
	10699 Airline Hwy - Suite C	225	296-3191	Fort Worth, 76111-5944 721 North Beach St	817	831-3
reveport, 71108	7702 Jewella Rd	318	688-1553	El Paso, 79915-1007 6822 Gateway E.	915	778-9
ARYLAND				McAllen, 78501 200 North Mccoll - Suite H	956	661-1
altimore. 21227	1646 Sulphur Spring Rd	410	536-0722	Austin, 787582219 Braker Ln	512	382-3
apitol Heights, 20743		301	333-0865	UTAH		
ASSACHUSETTS		501	555 5500	Salt Lake City, 84104 3060 West California Ave - Su	ite I 801	486-5
estwood, 02090	377 University Ave	781	329-3407	VIRGINIA	001	100-0
	OTT OTHER SILY AVE	101	323-3407		004	2E2 1
ICHIGAN	2047E Chambanaan Harri	040	E07 E000	Richmond, 23230 2256 Dabney Rd - Suite F	804	353-1
adison Heights, 48071		248	597-5000	Virginia Beach, 23455 5760 Northampton Blvd - Suit	te 110 757	363-0
andville, 49418	2982 28th St, S.W.	616	261-0425	WASHINGTON		
INNESOTA				Seattle, 981342100 Airport Way S.	206	763-2
lan Prairia 55311	9709 Valley View Rd - Suite 9709	952	884-9191	Spokane, 992125308 East Sprague Ave	509	535-9
icii i iaiiic, 33344				WEST VIRGINIA		
				WEST VIRGINIA		
ISSOURI	11477 Page Service Dr	314	997-9100		304	343-0
ISSOURI L. Louis, 63146EBRASKA	11477 Page Service Dr	314	997-9100	Charleston, 25312-2495 1638 Sixth Ave WISCONSIN	304	343-0



Quality Tools Since 1906°

Visit PORTERCABLE.COM for service and support for all PORTER-CABLE® products, instant access to parts lists, interactive exploded views and manuals, current parts pricing and availability and fast parts ordering and shipment tracking.

For the most current and up-to-date listings of all our authorized warranty repair centers, please call 1-800-223-7278 or visit PORTERCABLE.COM



2 year warranty on batteries

PORTER-CABLE will repair or replace, without charge, any defects due to faulty materials or workmanship in tools for three years from date of purchase (two years for batteries). If you have any problems with this product or questions under this warranty, contact us at 1-888-848-5175.